

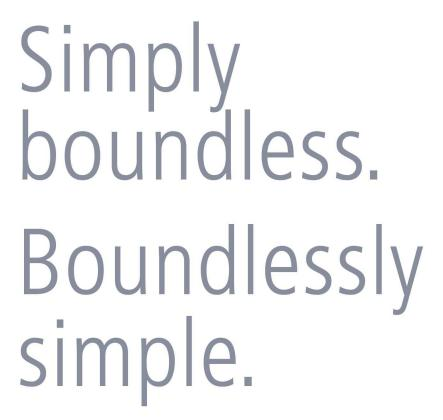
Heating and drying ovens

COMMUNICATION. COMFORT. SIMPLY GREAT.

UNIVERSAL OVEN U PASS-THROUGH OVEN UF TS PARAFFIN OVEN UNpa STERILISER S VACUUM OVEN VO BLANKET WARMER IFbw 100% ATMOSAFE. MADE IN GERMANY.

www.memmert.com | www.atmosafe.net





Drying, heating, ageing, testing, sterilising, burning-in, curing, storing. 100% AtmoSAFE.

From very small to very large! 32 litres or 1060 litres chamber volume? Standard applications or high demand for functionality, programming and documentation? In any case, all Memmert heating and drying ovens feature user-friendliness and state-of-the-art communication interfaces as a basic. Each individual appliance complies with the strict requirements of DIN 12880:2007-05 and is equipped with a maximum of safety functions. Each individual Memmert heating and drying oven is 100% AtmoSAFE.



UNIVERSAL OVENS UPAGE 4 - 8Drying, burning-in, ageing, vulcanising, degassing, curing, burn-in testing, conditioning, heated storagePASS-THROUGH OVENS UF TSPAGE 9 - 12In-line curing and temperingPARAFFIN OVENS UNpaPARAFFIN OVENS UNpaPAGE 13 - 16Tempering of embedding media like paraffin and waxPAGE 17 - 21STERILISERS SPAGE 17 - 21Sterilising of instruments and laboratory glassPAGE 22 - 26

Drying, burning-in, ageing, curing, degassing, conditioning, oxygen-free storing

BLANKET WARMERS IFbw

Warming and keeping warm of non-sterile cloths and blankets

ADDITIONAL INFORMATION

PAGE 27 - 30




Universal Oven UN/UNm and UF/UFm with SingleDISPLAY Universal Oven UNplus/UNmplus and UFplus/UFmplus with TwinDISPLAY Natural convection or forced ventilation AtmoCONTROL software

Model sizes: 30 / 55 / 75 / 110 / 160 / 260 / 450 / 750 / 1060 +20 °C up to +300 °C

UNIVERSAL OVEN U The all-round genius among the heating ovens covers a multitude of applications, ideally at temperatures above +50 °C. Without compromises! Thanks to two model variants and nine sizes, optionally with natural or forced convection, industry, science and research institutes will find a heating and drying oven which combines top precision and safety with optimal operating comfort.





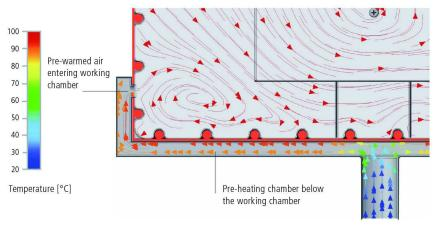
Defined and programme-controlled fan speed

Air exchange rates and air flap position can be controlled electronically at the ControlCOCKPIT. More inlet and outlet openings lead to a higher air exchange and reduced drying times. Various applications recommend or even require controlled ventilation. When drying powder, sand or corn, reducing the ventilation prevents undesired swirls.

Other applications like testing of wires or cables demand for defined air exchange rates. UFplus/UFmplus appliances feature easy programming of temperature and air exchange rates with the AtmoCONTROL software.

Fresh air is preheated

Temperature deviations caused by fresh air can influence sample characteristics or prolong drying. In Memmert universal ovens, the fresh air is therefore fed through a pre-heating chamber and introduced into the working chamber.



Air supply from outside

The universal oven Um is a medical device:

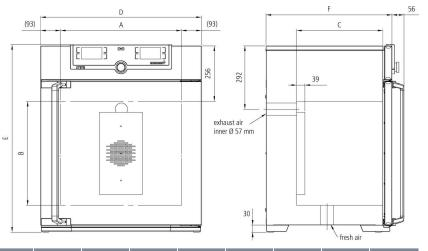
Memmert universal ovens Um are a Class I medical device in accordance with the EU directive 93/42/EEC. In accordance with the intended use Memmert heating oven Um or Umplus may be used for heating fango, silicate and APS packs for physical therapy and keeping them warm.

UNIVERSAL OVENS U

according to DIN 12880:2007-05, EN 61010-1 (IEC 61010-1), EN 61010-2-010

Standard units are safety-approved and bear the test marks: (EAC not valid for medical devices)

Interior:	Stainless steel, material 1.4301 (ASTM 304), with all-round deep-drawn ribs to integrate the large- area heating with ceramic-metal sheath
Housing:	Textured stainless steel, rear zinc-plated steel, intuitively operated SingleDISPLAY or TwinDISPLAY (TFT colour display) with touchscreen, fully insulated stainless steel door, (from size 450 two leaves)
Fresh air:	Admixture of pre-heated fresh air by electronically adjustable air flap
Connection:	Mains cable with plug (German type) CEE plug for 400 V
Installation:	4 feet; sizes 450, 750 and 1060 mounted on lockable castors
Interfaces:	Ethernet USB
	USB: only TwinDISPLAY



Model sizes/Description			30	55	75	110	160	260	450	750	1060	
Stainless steel	Volume	approx. I	32	53	74	108	161	256	449	749	1060	
interior	Width	(A) mm		400			50	640		1040		
	Height	(B) mm	320	400	560	480	720	800	720		200	
	Depth (less 39 mm for fan)	(C) mm	250		30		00	500	60		850	
	Max. number of grids/shelves	number	3	4	6	5	8	9	8		4	
	Max. loading per grid/shelf	kg	20				3	60				
	Max. loading of chamber	kg	60	80	120	175	210		300			
	Max. loading per slide-in drip tray	kg		1,5			3	4		8		
	Max. loading per bottom drip tray	kg		1,5			3	4		8		
Textured stainless	Width	(D) mm		585		7-	45	824		1224		
steel exterior	Height (size 450, 750, 1060 with castors)	(E) mm	704	784	944	864	1104	1183	1247	17	20	
	Depth (without door handle), door handle + 56 mm	(F) mm	434	51	14	5	84	684	78	34	1035	
Standard equipment	Stainless steel grids, electropolished	number		I				2			1	
	Standard works calibration certificate (measuring point chamber center)			+160								
Temperature	Working temperature range	°C	at least 5 (UN/UNplus/UNm/UNmplus) or 10 (UF/UFplus/UFm/UFmplus) above ambient temperature to +300									
	Setting temperature range	°C					+20 to +30	0				
	Setting accuracy	°C				up to 99	.9: 0.1 / fron	n 100: 0.5				
Further data	Electrical load at 230 V, 50/60 Hz	approx. W	1600	2000	2500	2800	3200	3400		-		
	Electrical load at 115 V, 50/60 Hz	approx. W	1600	1700		18	00			-		
	Electrical load at 400 V and 3 x 230 V w/o neutral, 50/60 Hz	approx. W				-			5800	70	000	
Packing data	Net weight	approx. kg	45	57	66	74	96	110	161	217	252	
5	Gross weight (packed in carton)	approx. kg	61	76	85	99	122	161	227	288	416	
	Width	approx. mm	660	73	30	8	30	930	13	30	1370	
	Height	approx. mm	890	950	1130	1050	1300	1380	1440	1910	1970	
	Depth	approx. mm	650	67	70	8	00	930	10	50	1300	
Universal Ovens		UN30 UN30m	UN55 UN55m	UN75 UN75m	UN110 UN110m	UN160 UN160m	UN260 UN260m	UN450 UN450m	UN750 UN750m	-		
U = Universal Oven N = Natural convection		UN30plus	UN55plus UN55mplus	UN75plus UN75mplus	UN110plus UN110mplus	UN160plus UN160mplus	UN260plus UN260mplus	UN450plus UN450mplus	UN750plus UN750mplus	-		
F = Forced air circulation m = Medical device		UF30 UF30m	UF55 UF55m	UF75 UF75m	UF110 UF110m	UF160 UF160m	UF260 UF260m	UF450 UF450m	UF750 UF750m	UF1060 UF1060m		
plus = Model with	1 TwinDISPLAY		UF30plus UF30mplus	UF55plus UF55mplus	UF75plus UF75mplus	UF110plus UF110mplus	UF160plus UF160mplus	UF260plus UF260mplus	UF450plus UF450mplus	UF750plus UF750mplus	UF1060plus UF1060mplus	

Options	30 55	75	110	160	260	450	750	1060
Voltage 115 V, 50/60 Hz		X2					-	
Extended overtemperature protection by additionally integrated Pt100 sensor for independent temperature monitoring for models with SingleDISPLAY				A6				
Full-sight glass door (4-layer insulating glass) Temperature-range up to max. 250 °C				BO				
Full-sight glass door (4-layer insulating glass borsilicat) Temperature- range up to max. 300 °C				B1				
Chamber modification for the application of reinforced perforated stainless steel shelves or stainless steel grids (bearing rails mounted in the working chamber) - includes replacement of standard grids by reinforced grids		-				ł	<1	-
Fresh-air filter (filtration efficiency 80 %) mounted at the appliance bottom (for UF/UFplus/UFm/UFmplus). For sizes 30 - 260 castor frame R9 or subframe necessary				R8				
Interior lighting for observing the load				RO				
Interior socket (can only be ordered with limited temperature range - max. +70 °C), ampacity 230 V, 2.2 A, can be switched off with the On/Off switch, cannot be switched individually, moisture tight IP68 (option A8 necessary)				R3				
Interior socket (can only be ordered with limited temperature range - max. +70 °C), ampacity 230 V/2.2 A, can be switched on/off via tumbler switch in control panel, moisture tight IP68 (requires option A8)				R4				
Interior nearly gastight				K2				
Interior nearly gastight with possibility for gas inlet/outlet through 2 tubes with ball valves				K3				
Entry port, 23 mm clear diameter, left centre/centre for introducing connections at the left centre/top				F0 F1				
side, can be closed by flap, standard positions right centre/centre				F2				
right centre/top Entry port, 23 mm clear diameter, left				F3 F4				
can be closed by flap, in special right positions (please state location) rear				F5 F6				
Entry port, 14 mm clear diameter, can be closed by flap, in special positions in the back wall (please, state location)				D6				
Entry port, 38 mm clear diameter, can be closed by flap, in special positions in the back wall (please, state location)				F7				
Entry port, 57 mm clear diameter, can be closed by flap, in special positions in the back wall (please, state location; not possible for UF/UFplus/UFm/UFmplus size 30-75)				F8				
Entry port, 100 mm clear diameter, can be closed by flap, in special positions in the back wall (please, state location; not possible for UF/UFplus/UFm/UFmplus size 75)	-				F9			
4 - 20 mA current loop interface (0 to +310 $^\circ\text{C}$ = 4 - 20 mA) Temperature controller, actual value				V3				
Temperature of a Pt100 sensor positioned flexibly in chamber for external temperature monitoring (max. 1 SingleDISPLAY, max. 3 TwinDISPLAY) – price per sensor				V6				
Fan speed monitoring with switching off the heating and with alarm in case of failure - optional for UFplus/UFmplus only				V4				
Works calibration certificate for 3 temperatures: +100, +160, +220 °C			[000128				
Works calibration certificate for one (freely selectable) temperature value according to customer specification			[000109				
Door with lock and key (safety lock) Door hinged on the left		B8		B6				
Potential-free contact (24 V/2 A) with socket, according to NAMUR NE 28 for external monitoring (indicates when setpoint is reached)		00		H5			-	
Potential-free contact for combination error message (e.g. supply failure, sensor fault, fuse)				H6				
Potential-free contact (24 V/2 A) 2 contacts				H72				
with socket to NAMUR NE 28, for 4 contacts signal generation, controlled by programme segment, for free- selectable functions to be activated (e.g. activation of audible and visual signals, exhaust motors, fans, stirrers, etc.). Only for units with TwinDISPLAY; max. 2 contacts on 1-phase appliances; max. 4 contacts on 3-phase appliances		-					H74	
Process-dependent programmable door lock (only for units with TwinDISPLAY)				D4				
Door-open-recognition (only for units with TwinDISPLAY)				V5				

Options	30	55	75	11	10 1	60	260	450	750	1060
Flexible Pt100 for positioning in chamber or in load with socket, 4-pin, according to NAMUR NE 28, for external temperature recording (load					ŀ	14				
temperature) max. 3 sensors Flexible Pt100 temperature sensor, positioned flexibly in chamber or load, for local temperature measurement (up to 3 additional sensors are possible). The measured temperature can, if required, be indicated on the display, recorded in the integral data store, and can be documented via the AtmoCONTROL software					ł	18				
MobileALERT, notification by SMS in case of any error or alarm of the device. Requires option ${\rm H6}$		СЗ								
Temperature restriction; Temperatures: +60, +70, +80, +95, +100, +120, +160, +180, +200 or +250°C (Please, indicate upon ordering)					ļ	48				
Castor frame (2-part), height 140 mm				R9					-	
Accessories		30	55	75	110	160	260	450	750	1060
Stainless steel grid, electropolished		E28884	E20	164	E20	165	E28891	E20	182	B41251
Additional reinforced stainless steel grid, electropolished, max. loading 6 from size 450 with guide bars and fixing screws (only in connection with K1). Please consider max. loading of chamber		50727	-	016	E29		E29766		190	B32550
Perforated stainless steel shelf Additional reinforced stainless steel shelf, max. loading 60 kg; with guid	e bars	B29727	B03	916	B00	325	B29725	BOC	328	B32549
and fixing screws (only in connection with option K1). Please consider moloading of chamber					-			B32	191	-
Stainless steel slide-in drip tray, 15 mm rim (may affect the temperature distribution) - cannot be used in connection with option K1 $$		E02070	E02	072	E02	073	E29726	E02	075	B32599
Stainless steel slide-in drip tray, 15 mm rim, with guide bars and fixing so (may affect the temperature distribution) - can be used only in connection option K1	crews n with				-			B32	763	-
Stainless steel bottom drip tray, 15 mm rim (may affect the temperature distribution) - cannot be used in connection with option K1 $$		B04356	B04	358	B04	359	B29722	B04	362	B29769
Stainless steel bottom drip tray, 15 mm rim (may affect the temperature distribution) - can be used only in connection with option K1 $$					-			B34	055	-
Wall bracket for wall mounting		B29755	B29756	B29757	B29758	B29759		C A	-	
Guarantee extension by 1 year USB-Ethernet adapter				GA1Q5		E06192		GA	2Q5	
Ethernet connection cable 5 m for computer interface						E06189				
USB User-ID stick (with User-ID licence): Oven-linked authorisation licence ID-programme) on Memory-stick, prevents undesired manipulation by unauthorised third parties. When reordering please specify serial number for units with TwinDISPLAY)						B33170				
USB stick with documentation software AtmoCONTROL and operation m. for products with SingleDISPLAY (the standard equipment of appliances v TwinDISPLAY includes one USB stick with AtmoCONTROL). When reorder please specify serial number	with					B33172				
Set of height adjustable feet (4 pcs)					9768				-	
Stacking set (4 pcs) for stacking of appliances of same size Plug-in tube extension (outer diam. 60.3 mm, inner 57 mm), straight, for			B29	744				-		
exhaust air ducting (if necessary for connection by hose)						B29718				
Plug-in tube extension (outer diam. 60.3 mm, inner 57 mm), angled, for air ducting (if necessary for connection by hose)	exhaust					B29719				
Flush-fit unit (stainless steel frame covering gap between oven and wall opening), with air slots		B29728	B29730	B29732	B29734	B29736	B29738	B29740	B2	9742
Flush-fit unit (stainless steel frame covering gap between oven and wall opening), without air slots Subframe, adjustable in height (size 30 to 75: height 600 mm, size 110 t		B29729	B29731	B29733	B29735	B29737	B29739	B29741	B2	9743
height 500 mm) Subframe, on castors (size 30 to 75: height 660 mm, size 110 to 160: hei		B29745	B29		B29		B29751	B29753		-
mm) Subframe, adjustable in height, height 130 mm, for example for units wi	5	B29746		748	B29		000004		-	
air filter		B33657	833	659	B33	66 I	B33664		-	
Software conforming to FDA AtmoCONTROL. Meets the requirements for of electronically stored data sets and electronic signatures as laid down i Regulation 21 CFR Part 11 of the US Food and Drug Administration (FDA) licence for the control of one unit (only for units with TwinDISPLAY). Resp IQ/OQ documents available in German and English language (without surcharge)	n . Base	FDAQ1								
Integration of one additional unit (up to max. 15 units) into an already ex FDA-software licence (only for units with TwinDISPLAY)						FDAQ2				
IQ document with device-specific works test data, ${\rm OQ/PQ}$ check list as su for validation by customer						D00124				
IQ/OQ document with device-specific works test data for one free-select temperature value, incl. temperature distribution survey at Memmert for measuring points (size 30), 27 measuring points (sizes 55 - 1060) to DIN 12880:2007-05. PQ check list as support for validation by customer. 305 further temperature values and validation at customer site on demand (C CH only)	9 € for	D00125				DOC)127			



Pass-through oven UF TS TwinDISPLAY Forced convection AtmoCONTROL standard software

Model sizes: 160 / 260 / 450 / 750 +20 °C to +250 °C

PASS-THROUGH OVEN UF TS Pass-through ovens UF TS are based on a standard heating oven and feature all technological highlights like product specific heating and perfectly adjusted control technology. Thanks to an additional side feed-through, curing of lead frames and adhesive bonds or tempering of components can be controlled automatically within a running production process.





High feed-through thanks to in-line capability

Temperature control processes in a Memmert pass-through oven can be controlled fully electronically. The synchronised loading of parts is done by means of belt input and output at the side. To increase the feed-through for endless loading, turn pulleys can be installed in the chamber on request. Windows at the front and rear enable simple loading by hand, and also allow the temperature control process to be permanently observed. Another advantage not to be missed out: constant temperatures inside the temperature-control chamber as it does not have to be opened for loading.



In-line capable pass-through oven (belt input and output at the side)



Customer-specific solutions myAtmoSAFE

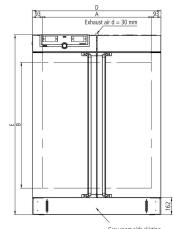
In the position of an expansion of the R&D departments of customers, the customisation department at Memmert provides support for complex applications and finds tailor-made solutions. Many customers are supported from development to production.

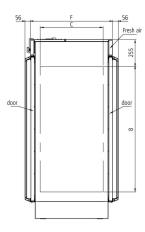
PASS-THROUGH OVENS UF TS

according to DIN 12880:2007-05, EN 61010-1 (IEC 61010-1), EN 61010-2-010

Standard units are safety-approved and bear the test marks: $\mathsf{C} \in \mathsf{E} \mathsf{F} \mathsf{E} \mathsf{F} \mathsf{E}$

Interior:	Stainless steel, mat. 1.4301 (ASTM 304), with all- round deep-drawn ribs to integrate the large-area heating with ceramic-metal sheath
Housing:	Textured stainless steel, intuitively operated TwinDISPLAY (TFT colour displays) with touchscreen, fully insulated stainless steel door on both sides (from model size 450 two leaves), pass-through version
Fresh air:	Admixture of pre-heated fresh air by electronically adjustable air flap
Connection:	Mains cable with plug (German type) (CEE plug for 400 V)
Installation:	4 feet
Interfaces:	Ethernet USB





Grey room side skirting (can be removed to adjust the levelling feet)

Model sizes/Descri	tion		160	260	450	750
Stainless steel	Volume	approx. I	161	256	449	749
interior	Width	(A) mm	560	640)40
	Height	(B) mm	720	800	720	1200
	Depth	(C) mm	400	500		00
	Max. number of grids/shelves	number	8	9	8	14
	Max. loading per grid/shelf	kg	2	0		30
	Max. loading of chamber	kg	210		300	0
	Max. loading per slide-in drip tray	kg	3	4		8
	Max. loading per bottom drip tray	kg	3	4		8
Textured stainless steel exterior	Width	(D) mm	745	825		224
steerexterior	Height	(E) mm	1233	1314	1233	1714
	Depth (without door handle, depth of handle 2 x 56 mm)	(F) mm	582	682	7	82
Standard	Stainless steel grids, electropolished	number	2			
equipment	Standard works calibration certificate (measuring point chamber center)	°C	+160			
Temperature	Working temperature range	°C	at least 10 above ambient temperature to +250			rature to
	Setting temperature range	°C		+20 to	o +250	
	Setting accuracy	°C	up	to 99.9: 0.1	/ from 100:	0.5
Further data	Electrical load at 230 V, 50/60 Hz	approx. W	3200	3400		-
	Electrical load at 115 V, 50/60 Hz	approx. W	18	00		-
	Electrical load at 400 V and 3 x 230 V w/o neutral, 50/60 Hz	approx. W		-	4800	5000
Packing data	Net weight	approx. kg	120	138	213	260
	Gross weight (packed in carton)	approx. kg	146	189	279	331
	Width	approx. mm	830	930	13	30
	Height	approx. mm	1300	1380	1450	1920
	Depth	approx. mm	800	930	1050	
Order No. Pass-Th	rough Ovens		UF160TS	UF260TS	UF450TS	UF750TS

Prices for options are only valid when ordering new appliances. Not all options/accessories are combinable with each other. Please contact us for individual combination requests.

Options		160	260	450		750		
Voltage 115 V, 50/60 Hz		X2			-			
Full-sight glass door (4 layer insulating glass) - extra	cost per side - Temperature-range up to max. 250 °C		BO					
Chamber modification for the application of reinforced grids (bearing rails mounted in the working chamber reinforced grids		-			K1			
Entry port, 23 mm clear diameter, for introducing connections at the side, can be closed by flap, standard positions	left centre/centre left centre/top right centre/centre right centre/top		F0 F1 F2 F3					
Entry port, 23 mm clear diameter for introducing connections at the side, can be closed by flap, in special positions (please, state location)	left right		F4 F5					
Locking mechanism to prevent simultaneous opening installation	of doors for contamination protection in case of wall		D5					
4 - 20 mA current loop interface (0 to +260 °C = 4 - 20 mA)	Temperature controller, actual value Temperature of a Pt100 sensor positioned flexibly in chamber for external temperature monitoring (max. 3) - price per sensor		V3 V6					
Fan speed monitoring with switching off the heating		V4						
Works calibration certificate for 3 temperatures: +100		D00128						
Works calibration certificate for one (freely selectable) specification	temperature value according to customer		D0010	9				
Door with lock (safety lock); per side		B6						
Door hinged on the left; price per side		B8			-			
when setpoint is reached)	ng to NAMUR NE 28 for external monitoring (indicates		H5					
Potential-free contact for combination error message			H6					
Potential-free contact (24 V/2 A) with socket to NAMUR NE 28, for signal generation, controlled by programme segment, for free-selectable functions to be activated (e.g. activation of audible and visual signals, exhaust motors, fans, stirrers, etc.); max. 2 contacts on 1-phase appliances; max. 4 contacts on 3-phase appliances	2 contacts 4 contacts	-	H72		H74			
Process-dependent electromagnetic door lock (both s	ides)		D4					
Door-open-recognition; per side			V5					
Flexible Pt100 for positioning in chamber or in load wexternal temperature recording (load temperature) m			H4					
Flexible Pt100 temperature sensor, positioned flexibly measurement (up to 3 additional sensors are possible indicated on the display, recorded in the integral data AtmoCONTROL software	e). The measured temperature can, if required, be		H8					
MobileALERT, notification by SMS in case of any error	or alarm of the device. Requires option H6		C3					
Temperature restriction; Temperatures: +60, +70, +8 indicate upon ordering)	0, +95, +100, +120, +160, +180 or +200°C (Please,		A8					
Accessories			160	260	450	75(
Stainless steel arid, electropolished			E20165	E28891	F20	182		

Accessories	160	260	450	/50
Stainless steel grid, electropolished	E20165	E28891	E20	182
Additional reinforced stainless steel grid, electropolished, max. loading 60 kg; with guide bars and fixing screws (only in connection with option K1). Please consider max. loading of chamber		-	B32	190
Perforated stainless steel shelf	B00325	B29725	B00	328
Additional reinforced stainless steel shelf, max. loading 60 kg; with guide bars and fixing screws (only in connection with option K1). Please consider max. loading of chamber		-	B32	191
Stainless steel slide-in drip tray, 15 mm rim (may affect the temperature distribution) - cannot be used in connection with option K1	E02073	E29726	E02	075
Stainless steel slide-in drip tray, 15 mm rim, with guide bars and fixing screws (may affect the temperature distribution) - can be used only in connection with option K1		-	B32	763
Stainless steel bottom drip tray, 15 mm rim (may affect the temperature distribution) - cannot be used in connection with option K1	B04359	B29722	B04	362
Stainless steel bottom drip tray, 15 mm rim (may affect the temperature distribution) - can be used only in connection with option K1		-	B34	055
Flush-fit unit set (stainless steel frame covering gap between oven and wall opening), without air slots - technical clarification required	B33204	B33205	B33206	B33207
Guarantee extension by 1 year	GA1Q5		GA2Q5	
USB-Ethernet adapter		E06	192	
Ethernet connection cable 5 m for computer interface		E06	189	
USB User-ID stick (with User-ID licence): Oven-linked authorisation licence (User-ID-programme) on Memory-stick, prevents undesired manipulation by unauthorised third parties. When reordering please specify serial number		B33	170	
Set of height adjustable feet (4 pcs)	B29	768	-	
FDA confroming software AtmoCONTROL (FDA edition). Meets the requirements for the use of electronically stored data sets and electronic signatures as laid down in Regulation 21 CFR Part 11 of the US Food and Drug Administration (FDA). Base licence for the control of one unit. Respective IQ/OQ documents available in German and English language (without surcharge)		FDA	AQ1	
Integration of additional units (up to max. 15 units) into an already existent FDA-software licence		FD/	AQ2	
IQ document with device-specific works test data, OQ/PQ check list as support for validation by customer		D00	124	
IQ/OQ document with device-specific works test data for one free-selectable temperature value, incl. temperature distribution survey at Memmert for 27 measuring points to DIN 12880:2007-05. PQ check list as support for validation by customer. $305 \in$ for further temperature values and validation at customer site on demand (GER, AT, CH only)		DOC	127	



Paraffin oven UNpa with TwinDISPLAY AtmoCONTROL software

Model sizes: 30 / 55 / 75 / 110 / 160 +20 °C to +80 °C

PARAFFIN OVEN UNpa Five model sizes, five times highprecision temperature control of the embedding medium paraffin in science and research. The range of functions and thermal safety of paraffin ovens UNpa are designed specifically for absolutely reliable sample preparation in the laboratory. The benefits for the user: an optimal cost/benefit ratio for an appliance that guarantees, for many years, precise and even temperature control for embedding media without any loss in quality whatsoever.





Safe warming of paraffin

Thanks to its high capillarity, liquid paraffin is an ideal embedding medium. This property, however, may lead to oily residue in tiny cavities. For this reason, the interior chamber of paraffin ovens UNpa is designed almost gas tight. There is definitely no danger of ignition of residue or damage to mechanical and electronic components.

Absolutely uniform temperature distribution

Due to the almost gas tight chamber, no outside air is exchanged. Therefore, the advantages of the uniform temperature distribution by the large surface all-round heating system applied in Memmert heating ovens come fully into play. Also without forced convection, the perfect interaction of the control system and heating unit ensures unparalleled temperature homogeneity and stability.



Air flow with natural convection

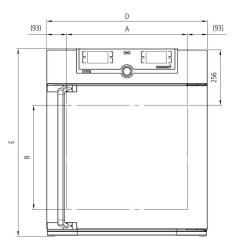


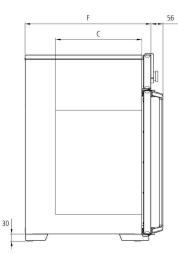
PARAFFIN OVENS UNpa

according to DIN 12880:2007-05, EN 61010-1 (IEC 61010-1), EN 61010-2-010

Standard units are safety-approved and bear the test marks: $\mathfrak{G} \cong \mathfrak{G}$

Interior:	Stainless steel, material 1.4301 (ASTM 304), with all-round deep-drawn ribs to integrate the large- area heating with ceramic-metal sheath, nearly gastight
Housing:	Textured stainless steel, rear zinc-plated steel, intuitively operated TwinDISPLAY (TFT colour display) with touchscreen, fully insulated stainless steel door
Connection:	Mains cable with plug (German type)
Installation:	4 feet
Interfaces:	Ethernet USB





Model sizes/Descri	ption		30	55	75	110	160	
Stainless steel	Volume	approx. I	32	53	74	108	161	
interior	Width	(A) mm		400		5	60	
	Height	(B) mm	320	400	560	480	720	
	Depth	(C) mm	250	33	30	4	00	
	Max. number of grids/shelves	number	3	4	6	5	8	
	Max. loading per grid/shelf	kg			20			
	Max. loading of chamber	kg	60	80	120	175	210	
	Max. loading per slide-in drip tray	kg		1,5			3	
	Max. loading per bottom drip tray	kg		1,5			3	
Textured stainless	Width	(D) mm		585		7	45	
steel exterior	Height	(E) mm	704	784	944	864	1104	
	Depth (without door handle), door handle + 56 mm	(F) mm	434	5	14 584		84	
Standard	Stainless steel grids, electropolished	number		1	2			
equipment	Standard works calibration certificate (measuring point chamber center)	°C			+80			
Temperature	Working temperature range	°C	ambient ter	nperature to	+80			
	Setting temperature range	°C			+20 to +80			
	Setting accuracy	°C			0.1			
Further data	Electrical load at 230 V, 50/60 Hz	approx. W	1600	2000	2500	2800	3200	
	Electrical load at 115 V, 50/60 Hz	approx. W	1600	1700		1800		
Packing data	Net weight	approx. kg	45	55	66	75	96	
	Gross weight (packed in carton)	approx. kg	61	74	85	100	122	
	Width	approx. mm	660	73	30	8	30	
	Height	approx. mm	890	950	1130	1050	1300	
	Depth	approx. mm	650	67	70	8	00	
Order No Paraffir	1 Ovens			LINE500		UN110pp	UN160pp	

Order No. Paraffin Ovens

UN30pa UN55pa UN75pa UN110pa UN160pa

Options		30	55	75	110	160		
Voltage 115 V, 50/60 Hz				X2				
Full-sight glass door (4-layer insulating glass)				BO				
Entry port, 23 mm clear diameter, for	left centre/centre			FO				
introducing connections at the side, gastight, can be closed by flap and silicone stopper,	left centre/top			F1				
standard positions - technical clarification	right centre/centre			F2				
required	right centre/top			F3				
Entry port, 23 mm clear diameter, gas tight,	left			F4				
can be closed by flap and silicone stopper, in special positions (please, state location) -	right			F5				
technical clarification required	rear			F6				
Entry port (silicone), 40 mm clear diameter, gas tight, can be clos in special positions at the back (please, state location) - technical	ed by flap and silicone stopper, clarification required			F7				
4 - 20 mA current loop interface (0 to +90 °C = Te	mperature controller, actual value			V3				
flexibly in c	ture of a Pt100 sensor positioned hamber for external temperature itoring (max. 3) - price per sensor	V6						
Gas inlet/outlet through 2 tubes with ball valves				K3				
Works calibration certificate for 3 temperatures: +37 °C, +52 °C,	+70 °C	D00126						
Works calibration certificate for one (freely selectable) temperature specification	re value according to customer	D00109						
Door with lock and key (safety lock)		B6						
Door hinged on the left		B8						
Potential-free contact (24 V/2 A) with socket, according to NAMU (indicates when setpoint is reached)	IR NE 28 for external monitoring	H5						
Potential-free contact for combination error message (e.g. supply	failure, sensor fault, fuse)			H6				
Potential-free contact (24 V/2 A) with socket to NAMUR NE 28, for signal generation, controlled by programme segment, for free- selectable functions to be activated (e.g. activation of audible and visual signals, exhaust motors, fans, stirrers, etc.)	2 contacts			H72				
Process-dependent programmable door lock				D4				
Door-open-recognition				V5				
Flexible Pt100 for positioning in chamber or in load with socket, 4 28, for external temperature recording (load temperature) max. 3	sensors			H4				
Flexible Pt100 temperature sensor, positioned flexibly in chambe measurement (up to 3 additional sensors are possible). The meas required, be indicated on the display, recorded in the integral dat documented via the AtmoCONTROL software	sured temperature can, if	H8						
MobileALERT, notification by SMS in case of any error or alarm of	the device. Requires option H6			C3				
Castor frame (2-part), height 140 mm				R9				
Temperature restriction; Temperatures: +60, +70, +80, +95, +10 +200°C (Please, indicate upon ordering)	10, +120, +160, +180 or			A8				

Accessories	30	55	75	110	160
Stainless steel grid, electropolished	E28884	E20	164	E20	165
Perforated stainless steel shelf	B29727	B03	916	B00	325
Stainless steel slide-in drip tray, 15 mm rim (may affect the temperature distribution)	E02070 E02072 E02073				073
Stainless steel bottom drip tray, 15 mm rim (may affect the temperature distribution)	B04356 B04358 B04359				359
Wall bracket for wall mounting	B29755	B29756	B29757	B29758	B29759
Guarantee extension by 1 year			GA1Q5		
USB-Ethernet adapter			E06192		
Ethernet connection cable 5 m for computer interface			E06189		
USB User-ID stick (with User-ID licence): Oven-linked authorisation licence (User-ID-programme) on Memory-stick, prevents undesired manipulation by unauthorised third parties. When reordering please specify serial number			B33170		
Set of height adjustable feet (4 pcs)			B29768		
Stacking set (4 pcs) for stacking of appliances of same size		B29	744		-
Flush-fit unit (stainless steel frame covering gap between oven and wall opening), with air slots	B29728	B29730	B29732	B29734	B29736
Flush-fit unit (stainless steel frame covering gap between oven and wall opening), without air slots	B29729	B29731	B29733	B29735	B29737
Subframe, adjustable in height (size 30 to 75: height 600 mm, size 110 to 160: height 500 mm)	B29745	B29	747	B29	749
Subframe, on castors (size 30 to 75: height 660 mm, size 110 to 160: height 560 mm)	B29746	B29	748	B29	750
Subframe, adjustable in height, height 130 mm, for example for units with fresh air filter	B33657	B33	659	B33	661
FDA confroming software AtmoCONTROL (FDA edition). Meets the requirements for the use of electronically stored data sets and electronic signatures as laid down in Regulation 21 CFR Part 11 of the US Food and Drug Administration (FDA). Base licence for the control of one unit. Respective IQ/OQ documents available in German and English language (without surcharge)	FDAQ1				
Integration of additional units (up to max. 15 units) into an already existent FDA-software licence			FDAQ2		
IQ document with device-specific works test data, OQ/PQ check list as support for validation by customer			D00124		
IQ/OQ document with device-specific works test data for one free-selectable temperature value, incl. temperature distribution survey at Memmert for 9 measuring points (size 30), 27 measuring points (sizes 55 - 1060) to DIN 12880:2007-05. PQ check list as support for validation by customer. $305 \in$ for further temperature values and validation at customer site on demand (GER, AT, CH only)	D00124				



Steriliser SN and SF with SingleDISPLAY Steriliser SNplus and SFplus with TwinDISPLAY Natural convection or forced ventilation AtmoCONTROL software

Model sizes: 30 / 55 / 75 / 110 / 160 / 260 / 450 / 750 +20 °C to +250 °C

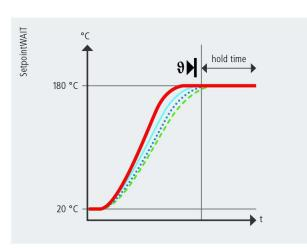
STERILISER S Medicine has the goal of protecting and saving lives. Therefore, disinfection of receptacles and instruments is not enough. The setpoint-dependent programme resume function SetpointWAIT of Memmert hot air sterilisers guarantees precise sterilisation times and the complete killing off of even the most resistant microorganisms. All Memmert sterilisers are classified as class IIb medical device.





SetpointWAIT function

Exactly timed temperature control helps to save lives when it comes to sterilisation of instruments and laboratory equipment. Therefore, the SetpointWAIT function guarantees that the sterilisation time does not start before the compensation time is reached. When measuring with additional freely positionable Pt100 sensors (optional), reaching the set temperature at all measuring points on the chamber load is decisive for the continuation of the programme. Up to three measurements can be displayed directly on the ControlCOCKPIT or one measurement on an external measuring device or a 4 - 20 mA interface.



When the SetpointWAIT function is activated, the hold time does not start until the temperature within a very narrow tolerance range is reached at all measuring points

Temperature of the Pt100 sensor inside the chamber

.....

Temperature of the flexible Pt100 sensors inside the chamber

Validation without problems

Particularly thanks to the SetpointWAIT function, Memmert hot air sterilisers comply with all strict requirements on quality assurance and can therefore be validated without problems. Besides the possibility to measure the temperature directly at the load inside the chamber (optional), the appliances completely document the entire process. In combination with the User-ID-Key for TwinDISPLAY appliances, the process-controlled door locking mechanism (optional) is the icing on the cake in terms of safety.

The steriliser S is a medical device:

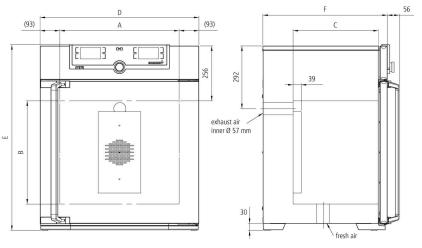
All Memmert sterilisers are classified as class IIb medical device. The appliances may be used for sterilising medical material through dry heat at atmospheric pressure. They are also suited without restriction for the special application of depyrogenisation with hot air.

STERILISERS S

according to DIN 12880:2007-05, EN 61010-1 (IEC 61010-1), EN 61010-2-010 and EN 61010-2-40

Standard units are safety-approved and bear the test marks:

Interior:	Stainless steel, material 1.4301 (ASTM 304), with all-round deep-drawn ribs to integrate the large- area heating with ceramic-metal sheath				
Housing:	Textured stainless steel, rear zinc-plated steel, intuitively operated SingleDISPLAY or TwinDISPLAY (TFT colour display) with touchscreen, fully insulated stainless steel door (from size 450 two leaves)				
Fresh air:	Admixture of pre-heated fresh air by electronically adjustable air flap				
Connection:	Mains cable with plug (German type) CEE plug for 400 V				
Installation:	4 feet; sizes 450/750 mounted on lockable castors				
Interfaces:	Ethernet USB				
	USB: only TwinDISPLAY				



Model sizes/Descri	otion		30	55	75	110	160	260	450	750
Stainless steel	Volume	approx. I	32	53	74	108	161	256	449	749
interior	Width	(A) mm		400		5	50	640	10	40
	Height	(B) mm	320	400	560	480	720	800	720	1200
	Depth (less max. 39 mm for fan)	(C) mm	250	33	30	4	00	500	60	00
	Max. number of grids/shelves	number	3	4	6	5	8	9	8	14
	Max. loading per grid/shelf	kg			2	20			3	0
	Max. loading of chamber	kg	60	80	120	175	210		300	
	Max. loading per slide-in drip tray	kg		1,5			3	4	8	3
	Max. loading per bottom drip tray	kg		1,5			3	4	8	3
Textured stainless	Width	(D) mm		585		7.	45	824	12	24
steel exterior	Height (size 450, 750 with castors)	(E) mm	704	784	944	864	1104	1183	1247	1720
	Depth (without door handle), door handle +56 mm	(F) mm	434	5	14	5	84	684	78	34
Standard	Stainless steel grids, electropolished	number	1 2							
equipment	Standard works calibration certificate (measuring point chamber center)	°C	+160							
Temperature	Working temperature range	°C	at least 5 (SN/SNplus) 10 (SF/SFplus) above ambient temperature to +250							
	Setting temperature range	°C	+20 to +250							
	Setting accuracy	°C			up	o to 99.9: 0.1	/ from 100:	0.5		
Further data	Electrical load at 230 V, 50/60 Hz	approx. W	1600	2000	2500	2800	3200	3400	-	
	Electrical load at 115 V, 50/60 Hz	approx. W	1600	1700		18	00		-	-
	Electrical load at 400 V and 3 x 230 V w/o neutral, 50/60 Hz	approx. W				-			5800	7000
Packing data	Net weight	approx. kg	46	57	66	74	96	110	161	217
	Gross weight (packed in carton)	approx. kg	62	76	85	99	122	161	227	288
	Width	approx. mm	660	73	30	8	30	930	13	30
	Height	approx. mm	890	950	1130	1050	1300	1380	1440	1910
Depth		approx. mm	650	6	70	800 930		930	10	50
Order No. Sterilis	ers		SN30	SN55	SN75	SN110	SN160	SN260	SN450	SN750
S = Steriliser			SN30plus	SN55plus	SN75plus	SN110plus	SN160plus	SN260plus	SN450plus	SN750plus
N = Natural con	vection		SF30	SF55	SF75	SF110	SF160	SF260	SF450	SF750
F = Forced air c plus = Model with			SF30plus	SF55plus	SF75plus	SF110plus	SF160plus	SF260plus	SF450plus	SF750plus

Options		30	55	75	110	160	260	450	750
Voltage 115 V, 50/60 Hz				X	2				-
Extended overtemperature protection by sensor for independent temperature mos SingleDISPLAY	y additionally integrated Pt100 onitoring for models with				Δ	٨6			
Full-sight glass door (4-layer insulating	glass)					0			
Interior lighting for observing the load	an of voinforced newforceted stainlass				R	10			
Chamber modification for the application steel shelves or stainless steel grids (be chamber) - includes replacement of stain	aring rails mounted in the working ndard grids by reinforced grids			-					K1
Fresh-air filter (filtration efficiency 80 %) (for SF/SFplus). For sizes 30 - 260 castor					R	8			
Entry port, 23 mm clear diameter, for introducing connections at the side, can be closed by flap, standard	left centre/centre left centre/top right centre/centre				F	0 1 2			
positions	right centre/top					3			
Entry port, 23 mm clear diameter,	left				F	4			
can be closed by flap, in special positions (please state location)	right					5			
	rear				F	6			
Entry port, 14 mm clear diameter, can b in the back wall (please, state location)					D	06			
Entry port, 38 mm clear diameter, can b in the back wall (please, state location)	e closed by flap, in special positions				F	7			
4 - 20 mA current loop interface (0	Temperature controller, actual value				V	/3			
to +260 °C = 4 - 20 mA)	Temperature of a Pt100 sensor positioned flexibly in chamber for external temperature monitoring (max. 1 SingleDISPLAY, max. 3 TwinDISPLAY) - price per sensor	V6							
Fan speed monitoring with switching of case of failure - optional for SFplus only					V	/4			
Works calibration certificate for 3 tempe	D00132								
Works calibration certificate for one (free according to customer specification	ely selectable) temperature value	D00109							
Door with lock and key (safety lock); sta	undard with 450 and 750	B6							
Door hinged on the left				B	3				-
Potential-free contact (24 V/2 A) with so for external monitoring (indicates when	setpoint is reached)	H5							
Potential-free contact for combination e sensor fault, fuse)	rror message (e.g. supply failure,				H	16			
Potential-free contact (24 V/2 A) with socket to NAMUR NE 28, for signal generation, controlled by programme segment, for free- selectable functions to be activated (e.g. activation of audible and visual signals, exhaust motors, fans, stirrers, etc.). Only for units with TwinDISPLAY; max. 2 contacts on 1-phase appliances; max. 4 contacts on 3-phase appliances	2 contacts 4 contacts			-	H	72		ŀ	174
Process-dependent programmable door TwinDISPLAY)	r lock (only for units with				D	04			
Door-open-recognition (only for units w					V	′5			
Flexible Pt100 for positioning in chamber according to NAMUR NE 28, for externat temperature) max. 3 sensors	I temperature recording (load				H	14			
Flexible Pt100 temperature sensor, posi for local temperature measurement (up possible). The measured temperature ca display, recorded in the integral data sto AtmoCONTROL software	to 3 additional sensors are an, if required, be indicated on the	e H8							
MobileALERT, notification by SMS in cas device. Requires option H6	se of any error or alarm of the				C	.3			
Castor frame (2-part), height 140 mm				R	9				-
Accessories			30	55	75	110 160	260	450	750
Stainless steel grid, electropolished			E28884	E201	64	E20165	E2889)1 E	20182
Additional reinforced stainless steel gric with guide bars and fixing screws (only loading of chamber	d, electropolished, max. loading 60 kg; in connection with option K1). Please c	from size 450 consider max.		-		E29767	E2976	6 E	32190
Perforated stainless steel shelf			B29727	B039	16	B00325	B2972	25 E	00328
Additional reinforced stainless steel she	If max loading 60 kg, with guide bars	and fiving							

E02070

E02072

Additional reinforced stainless steel shelf, max. loading 60 kg; with guide bars and fixing screws (only in connection with option K1). Please consider max. loading of chamber Stainless steel slide-in drip tray, 15 mm rim (may affect the temperature distribution) - cannot be used in connection with option K1

E29726

B32191

E02075

E02073

Accessories	30	55	75	110	160	260	450	750	
Stainless steel slide-in drip tray, 15 mm rim, with guide bars and fixing screws (may affect the temperature distribution) - can be used only in connection with option K1				-		763			
Stainless steel bottom drip tray, 15 mm rim (may affect the temperature distribution) - cannot be used in connection with option K1	B04356	6 B04358 B04359 B29722			B04	362			
Stainless steel bottom drip tray, 15 mm rim (may affect the temperature distribution) - can be used only in connection with option K1				-		B34055			
Wall bracket for wall mounting	B29755	B29756	B29757	B29758	B29759		-		
Guarantee extension by 1 year			GA1Q5				GA2Q5		
USB-Ethernet adapter				E06	5192				
Ethernet connection cable 5 m for computer interface				E06	5189				
USB User-ID stick (with User-ID licence): Oven-linked authorisation licence (User-ID- programme) on Memory-stick, prevents undesired manipulation by unauthorised third parties. When reordering please specify serial number (only for units with TwinDISPLAY)				B33	3170				
USB stick with documentation software AtmoCONTROL and operation manual for products with SingleDISPLAY (the standard equipment of appliances with TwinDISPLAY includes one USB stick with AtmoCONTROL). When reordering please specify serial number	B33172								
Set of height adjustable feet (4 pcs)			B29	768			-		
Stacking set (4 pcs) for stacking of appliances of same size		B29	744				-		
Plug-in tube extension (outer diam. 60.3 mm, inner 57 mm), straight, for exhaust air ducting (if necessary for connection by hose)	B29718								
Plug-in tube extension (outer diam. 60.3 mm, inner 57 mm), angled, for exhaust air ducting (if necessary for connection by hose)	B29719								
Flush-fit unit (stainless steel frame covering gap between oven and wall opening), with air slots	B29728	B29730	B29732	B29734	B29736	B29738	B29740	B29742	
Flush-fit unit (stainless steel frame covering gap between oven and wall opening), without air slots	B29729	B29731	B29733	B29735	B29737	B29739	B29741	B29743	
Subframe, adjustable in height (size 30 to 75: height 600 mm, size 110 to 450: height 500 mm)	B29745	B29	747	B29	9749	B29751	B29753	-	
Subframe, on castors (size 30 to 75: height 660 mm, size 110 to 160: height 560 mm)	B29746	B29	748	B29	9750		-		
Subframe, adjustable in height, height 130 mm, for example for units with fresh air filter	B33657	B33	659	B33	8661	B33664		-	
Software conforming to FDA AtmoCONTROL. Meets the requirements for the use of electronically stored data sets and electronic signatures as laid down in Regulation 21 CFR Part 11 of the US Food and Drug Administration (FDA). Base licence for the control of one unit (only for units with TwinDISPLAY). Respective IQ/OQ documents available in German and English language (without surcharge)	FDAQ1								
Integration of one additional unit (up to max. 15 units) into an already existent FDA- software licence (only for units with TwinDISPLAY)				FD	AQ2				
IQ document with device-specific works test data, OQ/PQ check list as support for validation by customer				D00	0124				
IQ/OQ document with device-specific works test data for one free-selectable temperature value, incl. temperature distribution survey at Memmert for 9 measuring points (size 30), 27 measuring points (sizes 55 - 1060) to DIN 12880:2007-05. PQ check list as support for validation by customer. 305 € for further temperature values and validation at customer site on demand (GER, AT, CH only)	D00125				D00127				



Vacuum oven VO with TwinDISPLAY AtmoCONTROL software

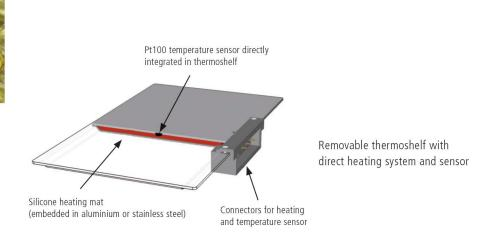
Model sizes: 29 / 49 / 101 +20 °C to +200 °C 5 mbar to 1100 mbar Accessories: lower pump chamber and energy-efficient vacuum pump

VACUUM OVEN VO The high-performance turbo dryer impresses with its many intelligent Memmert features for gentle drying and precise, rapid temperature control: digital pressure control, directly heated and individually controllable thermoshelves, and simple programming via ControlCOCKPIT or AtmoCONTROL software. Combined together, the speed-controlled vacuum pump and the vacuum oven VO are an unbeatable energy-efficient pairing. The pump fits neatly inside the matching lower chamber.





Available only from Memmert: multi-level sensing and heating. For really short heating-up and processing times, heating is provided via individually positionable thermoshelves with integrated shelf heating and sensors. The separate control circuits react precisely to different loads or humidity levels and ensure the setpoint temperature is consistently maintained. Due to the direct contact between the heating and the chamber load, there is practically no loss of heat. Each thermoshelf can be calibrated individually.



Multi-level sensing and heating

Optional vacuum pump saves around 70 % energy

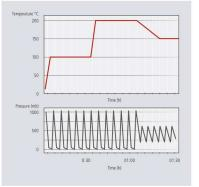
The speed-controlled chemically resistant Memmert vacuum pump is automatically detected by each vacuum oven VO. Thanks to intelligent speed control, it controls the setpoint with great precision. The energy efficiency is also obvious, with measurements showing energy savings of around 70 % in ramp mode compared with vacuum pumps that are not controlled; it is even possible to achieve higher savings at constant vacuum levels. The final vacuum level of up to 2 mbar favours a wide range of applications, while pump control (based on individual requirements) significantly extends the service life of membranes. If another vacuum pump or a central vacuum supply is connected, vacuum control is achieved via solenoid valves.



Turbo drying thanks to vacuum cycles

Digitally controlled vacuum cycles, during which the working chamber is intermittently vented at short intervals, can achieve further significant reductions in drying times. The AtmoCONTROL software makes it quick and easy to program ramps with different temperature and vacuum setpoints.





Example of ramp programming

Convenience in a package: the Premium Module

The basic version of the vacuum oven VO features a thermoshelf and two thermoshelf connectors (VO29: 1 thermoshelf connector). The Premium Module includes the option for switching to inert gas, a programmable, digitally controlled gas inlet with flow reduction; there is also the MobileALERT option with separate error messages for temperature and pressure as well as (depending on the appliance size) additional thermoshelves and thermoshelf connectors (see the technical data for details).

VACUUM OVENS VO

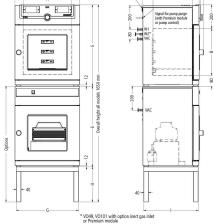
according to DIN 12880:2007-05, EN 61010-1 (IEC 61010-1)

Standard units are safety-approved and bear the test marks:

80

IIIdIKS.	C	E	HL	4	
Ethernet-Interfa	ace	-	— F —— — C ——		- 38

Interior:	Stainless steel interior, material 1.4404 (ASTM 316 L), hermetically welded, with removable mountings at the sides for cleaning, including thermoshelf guide bars, as well as mounting on top to avoid turbulences
Housing:	Textured stainless steel, rear zinc-plated steel, intuitively operated TwinDISPLAY (TFT colour displays) with touchscreen, safety glass door with inner bullet-proof glass and external anti-splinter screen
Connection:	Mains cable with plug (German type)
Installation:	4 feet
Interfaces:	USB Ethernet



Maximum load Max. number Max. number Max. loading p Textured stainless steel exterior Width Height Depth (withou Safety glass do screen ESG on Door Seal: End Standard equipment Thermoshelve pressure): a se vacuum oven Temperature Vorking tempe Setting accura Temperature v Pressure (vacuum) Vacuum conne Digital electron are made of m digitally control: ON/OFF Rapid air intak Permitted fina Maximum lead						
interior Width Height Depth Distance betw Maximum load Max. number Max. number Max. number Max. loading p Textured stainless steel exterior Width Height Depth (withou Safety glass do screen ESG on Door Seal: End Standard equipment Temperature Works calibrat pressure): a se vacuum oven Temperature V Temperature W Setting tempe Setting tempe Setting tempe Setting tempe Setting tempe Setting tempe Setting tempe Setting accura Temperature U Pressure (vacuum) Vacuum conte Digital electron are made of m digitally control ON/OFF Rapid air intak Permitted fina Maximum lead				29	49	101
With Height Depth Distance betw Maximum loar Max. number Maximu or and persities Works calibrat pressure (vacuum) Vacuum connee Digital electroo are made of m <			approx. I	29	49	101
Image: Constraint of the second se		(A)	mm	38	5	545
Distance betw. Maximum load Max. number Max. number Max. number Max. loading p Textured stainless steel exterior Width Height Depth (withou Safety glass descreen ESG on Door Seal: Enc Standard equipment Thermoshelve including local Further data se Works calibrat pressure): a se vacuum oven Temperature se Working tempe Setting tempe Digital electron are made of m digitally control: ON/OFF Rapid air intak Permitted fina Maximum leal		(B)	mm	305	385	465
Maximum load Max. number Max. number Max. number Max. loading p Textured stainless steel exterior Width Height Depth (withou Safety glass descreen ESG on Door Seal: Enc Standard equipment Thermoshelve including local Further data se Works calibrate vacuum oven Temperature Temperature vacuum oven Setting tempe Setting tempe Setting accura Temperature v Pressure (vacuum) Vacuum conne Digital electrool are made of m digitally control: ON/OFF Rapid air intak Permitted fina Maximum leal		(C)	mm	250	330	400
Max. number Max. number Max. loading p Max. loading p Textured stainless steel exterior Width Height Depth (withou Safety glass de screen ESG on Door Seal: Enc Standard equipment Thermoshelve including local Further data so Works calibrat pressure): a se Works calibrat pressure): a se Temperature Temperature se Vorking tempe Setting accura Temperature v Setting tempe Setting accura Temperature v Pressure (vacuum) Vacuum conne Digital electron are made of m digitally control: ON/OFF Rapid air intak Permitted fina Maximum leal	etween thermoshelves		mm	7	5	95
Max. number Max. loading p Max. loading p Max. loading p Max. loading p Steel exterior Max. loading p Depth (withou Safety glass discreen ESG on Door Seal: Enc Standard equipment Thermoshelve including local Further data si Works calibrat Pressure): a se Vorking tempe Setting tenctord <td>load per oven</td> <td>a</td> <td>ipprox. kg</td> <td>40</td> <td>6</td> <td>0</td>	load per oven	a	ipprox. kg	40	6	0
Max. loading p Textured stainless steel exterior Width Height Depth (withou Safety glass dr screen ESG on Door Seal: Enc Standard equipment Thermoshelve including local Further data sr Works calibrat pressure): a se vacuum oven Temperature Temperature st Working tempe Setting tempe Setting accura Temperature u Pressure (vacuum) Vacuum conne Digital electron are made of m digitally control: ON/OFF Rapid air intak Permitted fina Maximum leal	ber of thermoshelves		number	1		2
Textured stainless steel exterior Width Height Depth (withou Safety glass de screen ESG on Door Seal: Enc Standard equipment Standard equipment Temperature Temperature Pressure (vacuum) Vacuum conne Digital electron are made of m digitally control ON/OFF Rapid air intak Permitted fina Maximum leal	ber of thermoshelves (with premium module)		number	2	4	1
steel exterior Height Depth (withou Safety glass di screen ESG on Door Seal: Enc Standard equipment Thermoshelve including local Further data sc Works calibrat pressure): a se vacuum oven Temperature Temperature Setting tempe Setting accura Temperature u Pressure (vacuum) Vacuum conne Digital electron are made of m digitally control: ON/OFF Rapid air intak Permitted fina Maximum leal	ng per thermoshelf		kg		20	
Pressure (vacuum) Pressure (vacuum) Pressure (vacuum) Vacuum conner Digital electron are made of m Digital electron are made of m Angid air intak Permitted fina Maximum leal Maximum leal		(D)	mm	55	0	710
Safety glass dd screen ESG on Door Seal: Enc Standard equipment Temperature Temperature Pressure (vacuum) Pressure (vacu		(E)	mm	607	687	767
screen ÉSG on Door Seal: Enc Standard equipment Temperature Temperature Pressure (vacuum) Pressure (va	hout door handle, depth of handle 38 mm)	(F)	mm	400	480	550
Standard Thermoshelve equipment Including local Further data so Works calibrat pressure): a se vacuum oven Temperature Temperature s Working temp Setting tempe Setting temperature v Temperature v Temperature (vacuum) Vacuum conne Pressure (vacuum) Vacuum conne Digital electron are made of m Digital electron ON/OFF Rapid air intak Permitted fina Maximum leal	ss door: Textured stainless steel frame with spring-loaded safety glass on inside and anti-splinter Gon outside of door				•	
equipment including local Further data so Works calibrat pressure): a se vacuum oven Temperature Morking tempe Setting tempe Setting accura Temperature v Temperature v Temperature v Digital electron are made of m digitally control: ON/OFF Rapid air intak Permitted fina Maximum leal	Endless silicone profile seal				•	
Pressure): a se vacuum oven Temperature Setting tempe Setting tempe Setting accura Temperature u Pressure (vacuum) Vacuum conne Digital electroi are made of m digitally control: ON/OFF Rapid air intak Permitted fina Maximum leal	elves – aluminium eloxadised , mat. 3.3547 (ASTM B209) – with integrated large-area heating ocal temperature sensing (Pt100, 4-wire-circuit); individual overtemp. protection for each shelf. ta see stainless steel number inner working chamber		number	r 1		
Working temp Setting tempe Setting accura Temperature v Pressure (vacuum) Vacuum conne Digital electron are made of m digitally control ON/OFF Rapid air intak Permitted fina Maximum leal	bration certificate (measuring point in the middle of the individual shelf for +160 $^{\circ}$ C at 20 mbar a separate certificate is prepared for each thermoshelf ordered and shipped together with the ren		°C		•	
Working temp Setting tempe Setting accura Temperature v Pressure (vacuum) Vacuum conne Digital electron are made of m digitally control ON/OFF Rapid air intak Permitted fina Maximum leal	re sensors Pt100 Class A in 4-wire circuit individually for each thermoshelf				•	
Setting accura Temperature v Temperature v Pressure (vacuum) Digital electron are made of m digitally control ON/OFF Rapid air intak Permitted fina Maximum leal	emperature range		°C	at least 5 above amb temperature to +20		
Temperature v Temperature v Pressure (vacuum) Digital electroi are made of m digitally control ON/OFF Rapid air intak Permitted fina Maximum leal	nperature range		°C		+20 to +200)
Temperature u Pressure (vacuum) Vacuum conne Digital electroi are made of m digitally control ON/OFF Rapid air intak Permitted fina Maximum leal	curacy		°C	up to 99.	9: 0.1 / from	100: 0.5
Pressure (vacuum) Vacuum conne Digital electron are made of m digitally control Pump control: ON/OFF Rapid air intak Permitted fina Maximum leal	re variation in time (to DIN 12880:2007-05) (aluminium thermoshelf)		K		$\leq \pm 0.3$	
Digital electron are made of m digitally control: ON/OFF Rapid air intak Permitted fina Maximum leal	re uniformity (surface) at +160 °C/20 mbar (aluminium thermoshelf)		K		≤±2,5	
Digital electron are made of m digitally control: ON/OFF Rapid air intak Permitted fina Maximum leal	onnection with small flange DN16, and gas inlet with small flange DN 16					
ON/ÒFF Rapid air intak Permitted fina Maximum leal	ctronic pressure control for a speed-controlled vacuum pump. Tubing for vacuum, air and inert ga of material 1.4571 (ASTM 316 Ti). Adjustable from 5 mbar up to 1100 mbar. Programmable, ontrolled inlet for air	S			•	
Permitted fina Maximum leal	trol: optimised rinsing procedures for the pump membranes as well as signal output for pump				•	
Maximum leal	ntake for door opening without alteration of selected vacuum setpoint				٠	
	final vacuum		mbar		0.01	
Control to share loss. Disited areas	leakage rate		bar/h		0.01	
Control technology Digital over- a	er- and undertemperature monitor				•	
57 5	re monitoring band automatically linked to the setpoint (ASF)				•	
	lay for reliable heating cut-off in case of fault				•	
	al temperature limiter (TB)				ě	
	I-Overtemperature-Protection (MLOP) for each thermoshelf				ě	
Further data Subframe tubu	tubular steel (extra cost), black enamelled (for stacking unit consisting of vacuum oven and pump tal height: 1650 mm, see sketch of oven dimensions G/H/I) Width/Height/Depth)	mm	529/450/ 383	529/290/ 463	689/130 533

26 Heating and drying ovens / VACUUM OVENS VO

Model sizes/Dese	ription			29	49	101
Further data	Electrical load (maximally equipped) a	t 230 V, 50/60 Hz	approx. V	V 820	2020	2420
Packing data	Net weight vacuum oven		approx. k	g 55	83	110
	Gross weight vacuum oven (packed in	carton)	approx. k	g 76	104	135
	Packed dimensions Vacuum oven (Wic	lth, Height, Depth)	approx. m	m 660/8	70/590	830/1050/ 800
	Net weight pump module without/with	h pump	approx. k	g 25/41	30/46	41/57
	Gross weight pump module without/v	vith pump (packed in carton)	approx. k	g 46/62	51/67	66/82
	Packed dimensions pump module (Wi	dth, Height, Depth)	approx. m	m 660/8	70/590	830/1050/ 800
Order No. Vacu	um Ovens			V029	V049	V0101
Options			29	49		101
Premium module: (sizes 49/101), an	comprises the inert gas inlet (only size 49 additional thermoshelf (sizes 49/101)	and 101), extra connectors for thermoshelves, 1 (size 29), 2		T5		
	loop interface (only with option T5)	Temperature actual value (0 to 210 $^{\circ}$ C = 4 - 20 mA)	-		V3	
		Vacuum actual value (0 bis 1200 mbar = 4 - 20 mA)	-		W2	
		Temperature of a Pt100 sensor positioned flexibly in chamber for external temperature monitoring - price per sensor		V6		
Freely positioned of data logger. Requi		ble at ControlCOCKPIT, alarm values captured in internal	-		H9	
Potential-free cont failure, sensor faul		AMUR NE 28 for combination error message (e.g. supply		H6		

Flexible Pt100 for positioning in chamber or in load with socket, 4-pin, according to NAMUR NE 28, for external temperature recording (load temperature) max. 3 sensors		H4
Potential-free contact (24 V/2 A) with socket, according to NAMUR NE 28, triple, for signal generation, controlled by programme segment for a total of one freely selected function to be activated (e.g. acoustic and visual signals, exhaust motors, fans, stirrers etc.)		Н7
MobileALERT, notification by SMS in case of any error or alarm of the device. Requires option H6		G
MobileALERT for 2 alarm notifications; temperature and vacuum alarm (only with option T5)	-	C4
Temperature restriction; Temperatures: +60, +70, +80, +95, +100, +120, +160 or +180°C (Please, indicate upon ordering)		A8
Works calibration cortificate for one (freely selectable) temperature and pressure value (nor thermospelf) according to		

Works calibration certificate for one (freely selectable) temperature and pressure value (per thermoshelf) according to customer specification	D00116

Accessories	29	49	101
Additional thermoshelf - aluminium eloxadised material WSt. 3.3547 (ASTM B209) with integrated large-area heating including local temperature sensing (Pt100, 4-wire-circuit); individual overtemp. protection for each shelf MLOP (Multi-Level-Overtemperature-Control) and calibration certificate	B00741	B00743	B00744
Additional thermoshelf - stainless steel material 1.4404 (ASTM 316 L) for especially corrosive material with integrated large-area heating including local temperature sensing (Pt100, 4-wire-circuit); individual overtemp. protection for each shelf MLOP (Multi-Level-Overtemperature-Control) and calibration certificate	B00733	B00734	B00735
Subframe, tubular steel, black enamelled (for stacking unit consisting of vacuum oven and pump module, total height: 1650 mm, see "further data" and sketch of oven dimensions)	E02030	E02031	E02037
Works calibration certificate for 3 temperatures: +50 °C, +100 °C, +160 °C at 20 mbar pressure. Price per thermoshelf		D00115	
Guarantee extension by 1 year		GA2Q5	
Noise-insulated vacuum pump module without pump (exterior dimensions and -material No. s. vacuum oven) with antivibration metal plate at the bottom to accommodate the vacuum pump, incl. full-sight glass door. Socket, signal cable and connecting hose to the vacuum oven	PM29	PM49	PM101
Noise-insulated vacuum pump module, as above, however with built-in pump, 230 V, 50/60 Hz	PMP29	PMP49	PMP101
Signal cable (3 m) for control of rotation speed and optimising pump performance by demand-controlled activation of purge of Memmert pump (not required with pump module)		B39410	
Vacuum connecting hose (3 m) from oven to Memmert pump incl. optimised connection accessories (partially stainless steel), (not required with pump module)		B04026	
Vacuum pump with chemically resistant 4x diaphragm, pump capacity at atm. pressures: approx. 50 NI./min = 3,0 m ³ /h and autom. purge control. Order No. B39410 and B04026 necessary. 230 V, 50 Hz. Max. guarantee period 2 years		E07509	
USB-Ethernet adapter		E06192	
Ethernet connection cable 5 m for computer interface		E06189	
USB User-ID stick (with User-ID licence): Oven-linked authorisation licence (User-ID-programme) on Memory-stick, prevents undesired manipulation by unauthorised third parties. When reordering please specify serial number		B33170	
FDA confroming software AtmoCONTROL (FDA edition). Meets the requirements for the use of electronically stored data sets and electronic signatures as laid down in Regulation 21 CFR Part 11 of the US Food and Drug Administration (FDA). Base licence for the control of one unit. Respective IQ/OQ documents available in German and English language (without surcharge)		FDAQ1	
Integration of additional units (up to max. 15 units) into an already existent FDA-software licence		FDAQ2	
IQ document with device-specific works test data, OQ/PQ check list as support for validation by customer		D00124	
IQ/OQ document with device-specific works test data for one free-selectable temperature and vacuum value, incl. temperature distribution survey at Memmert for 5 measuring points per thermoshelf to DIN 12880:2007-05. PQ check list as support for validation by customer valid for one thermoshelf; dito further thermoshelves, price on demand. Price for validation at customer site on demand (GER, AT, CH only)		D00117	



Blanket warmer IFbw with SingleDISPLAY Forced ventilation AtmoCONTROL software

Model sizes: 110 / 260 / 450 / 750 +20 °C to +80 °C

BLANKET WARMER IFbw In this special blanket warmer IFbw, blankets and cloths preheated to a precise temperature to keep patients warm are always close at hand. This minimises the risk of complications such as wound infections, cardiovascular disorders, cardiac arrhythmia or vascular disorders. The blanket warmer IFbw is a Class I medical device in accordance with EU Directive 93/42/EEC. Thanks to its stainless steel inside and outside surfaces, it is easy to clean.







Elaborate safety functions

The Memmert blanket warmer IFbw has an impressive range of built-in safety features:

- The heating power is limited to 80 °C to prevent overheating the cotton fabrics if the chamber is overloaded
- Hermetically sealed interior
- Permanent air circulation
- Constant surface temperature monitoring with two additional Pt100 sensors
- Automatic door-open-recognition ensures that the heating and fan are turned off when the door is opened
- The power supply is cut by mechanical temperature limiters as soon as the temperature reaches 85 °C

Temperature monitoring inside the chamber

Three Pt100 sensors monitor and limit the temperature in the chamber. The two surface sensors have been built into the appliance in such way that they retain full functionality even if the chamber is fully loaded.

The blanket warmer IFbw is a medical device:

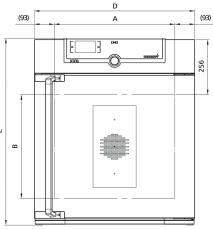
Memmert blanket warmers IFbw are a Class I medical device in accordance with the EU Directive 93/42/EEC. According to the intended purpose, Memmert blanket warmers are suitable for warming non-sterile blankets and cloths.

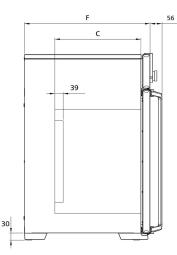
BLANKET WARMERS IFbw

according to DIN 12880:2007-05, EN 61010-1 (IEC 61010-1), EN 61010-2-010

Standard units are safety-approved and bear the test marks: $[H] \oplus C \in \mathbb{G}$

Stainless steel, material 1.4301 (ASTM 304) with all-round deep-drawn ribs to integrate the large- area heating with ceramic-metal sheath		(
Textured stainless steel, rear zinc-plated steel, intuitively operated SingleDISPLAY (TFT colour display) with touchscreen; outside fully insulated stainless steel door (from size 450 two leaves)		
Mains cable with plug (German type)		i
4 feet; size 450 and 750 mounted on lockable castors		
Ethernet	ш	8
	all-round deep-drawn ribs to integrate the large- area heating with ceramic-metal sheath Textured stainless steel, rear zinc-plated steel, intuitively operated SingleDISPLAY (TFT colour display) with touchscreen; outside fully insulated stainless steel door (from size 450 two leaves) Mains cable with plug (German type) 4 feet; size 450 and 750 mounted on lockable castors	all-round deep-drawn ribs to integrate the large- area heating with ceramic-metal sheath Textured stainless steel, rear zinc-plated steel, intuitively operated SingleDISPLAY (TFT colour display) with touchscreen; outside fully insulated stainless steel door (from size 450 two leaves) Mains cable with plug (German type) 4 feet; size 450 and 750 mounted on lockable castors





Model sizes/Descri	otion		110	260	450	750	
Stainless steel interior	Volume	approx. I	108	256	449	749	
	Width	(A) mm	560	640	1040		
	Height	(B) mm	480	800	720	1200	
	Depth (less 39 mm for fan)	(C) mm	400 500		600		
	Max. number of grids/shelves	number	5	9	8	14	
	Max. loading per grid/shelf	kg	2	20	30		
	Max. loading of chamber	kg	175		300		
Textured stainless	Width	(D) mm	745	824	12	224	
steel exterior	Height (size 450, 750 with castors)	(E) mm	864	1183	1247	1720	
	Depth (without door handle), door handle + 56mm	(F) mm	584	684	7	84	
Standard equipment	Stainless steel grids, electropolished	number		2			
	Forced convection fix at 100%		•				
	Door-open-recognition						
	Works calibration certificate (measuring point chamber centre)	°C		+37			
Temperature	Working temperature range	°C	at least 10 above ambient temperature up to +80				
	Setting temperature range	°C	+20 to +80				
	Setting accuracy	°C	0.1				
Further data	Electrical load at 230 V, 50/60 Hz	approx. W	1400	1700	1800	2000	
	Electrical load at 115 V, 50/60 Hz	approx. W	9	00	1500	1800	
Packing data	Net weight	approx. kg	74	110	161	217	
-	Gross weight (packed in carton)	approx. kg	99	161	227	288	
	Width	approx. mm	830	930	13	330	
	Height	approx. mm	1050	1380	1440	1910	
	Depth	approx. mm	800	930	1050		
Order No. Blanket	warmers						
I = Incubator F = Forced conve	rction		IF110bw	IF260bw	IF450bw	IF750bw	

F = Forced convection

bw = Blanket warmer

Prices for options are only valid when ordering new appliances. Not all options/accessories are combinable with each other. Please contact us for individual combination requests.

Options	110	260	450	750			
Voltage 115 V, 50/60 Hz	X2						
Full-sight glass door (4-layer insulating glass)	ВО						
4 - 20 mA current loop interface (0 to +90 °C = 4 - Temperature controller, actual value 20 mA)	V3						
Works calibration certificate for one (freely selectable) temperature value according to customer specification	D00109						
Door with lock and key (safety lock)	B6						
Door hinged on the left	В	8	-	-			
Potential-free contact (24 V/2 A) with socket, according to NAMUR NE 28 for external monitoring (indicates when setpoint is reached)	H5						
Potential-free contact for combination error message (e.g. supply failure, sensor fault, fuse)	H6						
Flexible Pt100 for positioning in chamber or in load with socket, 4-pin, according to NAMUR NE 28, for external temperature recording (load temperature) max. 3 sensors	H4						
MobileALERT, notification by SMS in case of any error or alarm of the device. Requires option H6	G						
Castor frame (2-part), height 140 mm	R	9	-	-			

Accessories	110	260	450	750	
Stainless steel grid, electropolished	E20165	E20165 E28891 E20182			
Perforated stainless steel shelf	B00325	B29725	328		
Wall bracket for wall mounting	B29758 -				
Guarantee extension by 1 year	GA1Q5	GA2Q5			
USB-Ethernet adapter	E06192				
Ethernet connection cable 5 m for computer interface	E06189				
USB stick with documentation software AtmoCONTROL and operation manual. When reordering please specify serial number	B33172				
Stacking set (4 pcs) for stacking of appliances of same size	B29744		-		
Flush-fit unit (stainless steel frame covering gap between oven and wall opening), with air slots	B29734	B29738	B29740	B29742	
Flush-fit unit (stainless steel frame covering gap between oven and wall opening), without air slots	B29735	B29739	B29741	B29743	
Subframe, adjustable in height (height 500 mm)	B29749	B29751	B29753	-	
Subframe, on castors (height 560 mm)	B29750 -				
Subframe, adjustable in height, height 130 mm, for example for units with fresh air filter	B33661	B33664		-	
IQ document with device-specific works test data, OQ/PQ check list as support for validation by customer	D00124				
IQ/OQ document with device-specific works test data for one free-selectable temperature value, incl. temperature distribution survey at Memmert for 27 measuring points to DIN 12880:2007-05. PQ check list as support for validation by customer. $305 \in$ for further temperature values and validation at customer site on demand (GER, AT, CH only)	D00127				

MODEL VARIANTS

SingleDISPLAY ControlCOCKPIT with one TFT display	TwinDISPLAY ControlCOCKPIT with two TFT displays
AVAILABLE APPLIANCES	AVAILABLE APPLIANCES
UN/UNm / UF/UFm / IN/INm / IF/IFm / IFbw / SN / SF / IPP / IPS	UNplus/UNmplus / UFplus/UFmplus / UF TS / UNpa INplus/INmplus / IFplus/IFmplus / SNplus / SFplus / VO ICOmed / IPPplus / ICPeco / ICP / HPP / ICHeco / ICH / HCP
One high-resolution TFT colour display with touch-sensitive buttons for selection of functions	Two high-resolution TFT colour displays with touch-sensitive buttons for selection of functions
Available parameters on the ControlCOCKPIT: Temperature (Celsius or Fahrenheit), fan speed, exhaust air flap position, programme time	Available parameters on the ControlCOCKPIT: Temperature (Celsius or Fahrenheit), fan speed, exhaust air flap position, programme time, relative humidity, illumination, CO ₂
One temperature sensor Pt100 DIN class A in a 4-wire circuit	Two Pt100 sensors DIN class A in a 4-wire circuit for mutual monitoring, taking over functions in case of an error
	HeatBALANCE function for application specific adjustment of heat output distribution (balance) between the upper and lower heating groups in an adjustment range between -50 % and \pm 50 % (not valid for models 30, HPP110, IPP110plus, ICP, ICH)
AtmoCONTROL software for reading out, managing and organising the data logger via Ethernet interface (temporary trial version can be downloaded). USB stick with AtmoCONTROL software available as accessory (on demand)	AtmoCONTROL software on a USB stick for programming, managing and transferring programmes via Ethernet interface or USB port
	ControlCOCKPIT with USB port for uploading programmes, reading out protocol logs, activating the User-ID function
	Displaying of already logged protocol data on the ControlCOCKPIT (max 10,000 values correspond to approx. 1 week)
Ethernet interface on the rear of the appliance for reading out the protocol log and for online logging	Ethernet interface on the rear of the appliance for reading out the protocol log and for uploading programmes and for online logging
Double overtemperature protection: Electronic temperature monitoring with freely adjustable monitoring temperature, for models U, I, S with option A6 TWW/TWB (protection class 3.1 or 2), mechanical temperature limiter TB acc. to DIN 12880	Multiple overtemperature protection: Electronic temperature monitoring TWW/TWB (protection class 3.1 or 2 resp. 3.3 for units with active cooling) and mechanical temperature limiter TB (protection class 1) acc. to DIN 12880, AutoSAFETY automatically adjusts to the set value within a freely adjustable tolerance range. Setting individual MIN / MAX values for over/undertemperature and also for all other parameters such as relative humidity, CO ₂
PID microprocessor control with	integrated auto-diagnostic system
Structured stainless steel housing, scratch-resist	tant, robust and durable; rear of zinc-plated steel
	r of the appliance for single-phase power specific systems and IEC standards
Internal data logger with a stor	age capacity of at least 10 years
German, English, French, Spanish, Polish, Czech, Hunga	rian language settings available on the ControlCOCKPIT

German, English, French, Spanish, Polish, Czech, Hungarian language settings available on the ControlCOCKPIT

Digital backwards counter with target time setting, adjustable from 1 minute to 99 days

The SetpointWAIT function guarantees that the process time does not start until the set temperature is reached at all measuring points – optional for temperature values recorded by the freely positionable Pt100 sensors inside the chamber

Adjustment of three calibration values for temperature and additional appliance specific parameters directly at the ControlCOCKPIT

SOFTWARE AtmoCONTROL

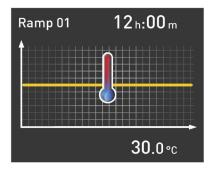
AtmoCONTROL

The innovative control and logging software

Parameters such as temperature and humidity as well as the process time can be set directly at the ControlCOCKPIT. Ramp programming is done via the control and logging software AtmoCONTROL, which features a completely new software design.

Drag, drop & go!

Numerical and graphic programming of complex processes is a thing of the past. Today, programming is done via AtmoCONTROL by means of the mouse or touchpad on your notebook. Even the most complex ramp programmes are created within minutes. Simply drag & drop the graphical symbols for the desired parameters to the input field and change the values according to your wishes with a mouse click.

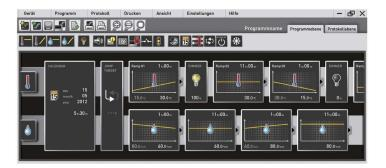


Programme functions for appliances with SingleDISPLAY and TwinDISPLAY

- Reading out, managing and organising the data logger
- Saving the log memory in various formats
- Online monitoring of up to 32 connected appliances
- Optical alarms when the alarm limits individually set at the ControlCOCKPIT are exceeded
- Automatic alarm to one or several e-mail addresses

Additional functions for appliances with TwinDISPLAY

- Intuitive programming and archiving of ramps and programme sequences
- Synchronous visualisation of the created programme sequence during programming
- Application-specific repeat functions (loops) can be inserted within a temperature control programme in any place
- Simple creation of repeating weekly programmes
- Programming, managing and transferring programmes via Ethernet interface or USB port



myAtmoSAFE: CUSTOMER-SPECIFIC SOLUTIONS



Customisation department

Memmert myAtmoSAFE meets any specific customer demand.

The customisation department adapts standard appliances to special needs. Their solutions are economic as well as technologically advanced and customers profit from the full guarantee period. Some customer-specific development projects, such as special model sizes 400, 1400 and 2200 of the HPP even made their way into the standard product range.

If users want to make sure they chose the right appliance offering the right suit of parameters and functions, they can have their application tested in advance in the Memmert MPTC Test Centre.

Customer-specific adjustment of standard models:

- Feed-throughs and ducts
- Special fittings for special applications (e.g. weighing equipment)
- Limiting temperatures in the heating and cooling range
- Air exchange rates
- Relative humidity
- (Wall) Frames

- Telescopic trays
- Heavy duty appliances, heavy duty bottom grids
- Special bases, stacking frames
- Central or integrated water supply
- Special model sizes
- Appliances for integration in the production lines

24 HOURS AT YOUR SERVICE

www.memmert.com

Here you can find the latest news concerning our company and products, as well as detailed descriptions of every single product. Additional information on the technologies used will support your sales arguments. In addition to this, data sheets, certificates, operating instructions and brochures are available for download. Service notifications can be submitted to our service team using the corresponding form.

Dedicated login area for our trading partners

- Technical information: Service instructions, software download, wiring diagrams, maintenance schedules etc.
- Marketing/sales information: Press releases, product photos, image photos, videos, order form for advertising material etc.
- Download of price list and spare parts price list
- Dates and registration form for sales and service trainings

www.atmosafe.net


The Memmert expert platform AtmoSAFE.net contains application examples for our temperature control appliances in the fields of life science, medicine, automotive, electronics, pharmaceutics, food, material testing and industry. In addition to this, general topics concerning research and industry are dealt with.

Applications: Incubating and breeding, drying under vacuum, heat drying, degassing under vacuum, determination of water and dry content, material testing, sample storage, conditioning, sterilisation, climate testing, stability and storage tests.

Our tip:

Please consider the Memmert customer information, which we regularly send exclusively to our trading partners. We inform you about campaigns, upcoming product launches, service offers and new application reports!

DE	DC				17		EC
PE	ĸS	U	NA	LI	V.	U	





HEATING AND DRYING OVENS

- UNIVERSAL OVEN U
- PASS-THROUGH OVEN UF TS
- PARAFFIN OVEN UNpa
- STERILISER S
- VACUUM OVEN VO
- BLANKET WARMER IFbw

INCUBATORS

- INCUBATOR I
- CO, INCUBATOR ICOme
- COMPRESSOR-COOLED INCUBATOR ICPeco/ICF
- PELTIER-COOLED INCUBATOR IPP
- COOLED STORAGE INCUBATOR IPS

CLIMATE CHAMBERS

- CONSTANT CLIMATE CHAMBER HPF
- HUMIDITY CHAMBER HC
- CLIMATE CHAMBER ICHeco/ICH
- ENVIRONMENTAL TEST CHAMBER CTC/TTC

WATERBATHS / OILBATHS

- WATERBATH W
- OILBATH O



Memmert GmbH + Co. KG P.O. Box 1720 | D-91107 Schwabach Tel. +49 9122 925-0 | Fax +49 9122 14585 E-Mail: sales@memmert.com facebook.com/memmert.family instagram.com/memmert.family The platform for experts: www.atmosafe.net