

Dividing, feeding, drying, cleaning, pelletizing

From representative, reproducible sampling and sample division to uniform continuous material feed, from the efficient preparation of pellets for XRF analysis to the rapid cleaning of milling tools and test sieves to gentle sample drying – for all these tasks RETSCH offers a comprehensive range of useful and cost-effective





Milling Sieving Assisting

Sample Dividers

Rotary Sample Divider PT 100	4
– Technical data	4
– Order data	8
Rotary Tube Sample Divider PT 200	6
– Technical data	6
– Order data	8
Sample Splitter RT 6.5 - RT 75	7
– Technical data	7
- Order data	8



Vibratory Feeder

Vibratory Feeder DR 100	9
 Technical data 	9
 Order data 	15

Pellet Presses

Pellet Press PP 40	10
 Technical data 	10
Order data	16
Pellet Press PP 25	11
 Technical data 	11
Order data	16



Fluid Bed Dryer

Fluid Bed Dryer TG 200	12
- Technical data	12
 Order data 	15


Ultrasonic Baths

Ultrasonic Baths UR 1, UR 2, UR 3	14
- Technical data	14
_ Order data	15

Comparison of different sampling and sample division methods

The diagram shows how large the error can be for different sampling and sample division methods. It can clearly be seen that rotary sample dividers produce the smallest qualitative variation (A). They achieve the highest degree of fractionating accuracy and are therefore clearly superior to all other methods. Sample splitters provide the best results of all the manual fractionating methods.

- A: Rotary sample dividers
- B: Sample splitters
- C: Cone and quartering
- D: Random sampling (e.g. with a scoop)



Example: Bulk material, feed size < 5 mm

Sample Divider PT 100



Highest division accuracy

Simply representative division results

RETSCH sample dividers are rotating dividers. They divide all pourable solids up to 10 mm so accurately that the characteristic composition of each fraction of the sample corresponds exactly to that of the original bulk sample. This very high degree of dividing accuracy and reproducibility is achieved with both fine and coarse materials. The material feed and dividing processes take place automatically, without interruption and without loss of material. The feed amount can range from a few grams up to 5000 ml depending on the sample vessels used. It is possible to produce an individual number of identical fractions for various applications by the repeated division or combination of fractions.

Benefits at a glance

- Representative and reproducible division for accurate analysis results
- Modular design
- Digital time setting
- Automatic material feed via synchronized feeder
- Simple and rapid handling due to a convenient quick-release clamping system for sample vessels
- Speed is monitored and kept constant
- Compact, maintenance-free and easy to clean
- Low-noise drive

The easy way of sample division

Working with the RETSCH Sample Divider PT 100 is easy and uncomplicated. For example, material feed with the Feeder DR 100 is automatic and synchronized: this means representative sample division right from the start, as the DR 100 only starts feeding the material when the sample divider has reached its proper running speed.

For cleaning and exchanging, the dividing head, feed chute and hopper can be easily removed without any tools.

The sample vessels are also extremely easy to attach and release with the quick-release clamps. This



new type of clamping system no longer involves tiresome mounting of the vessels.

Performance data	PT 100
	www.retsch.com/pt100
Applications	sample division, sample reduction
Feed material	bulk materials
Number of divisions	6, 8 or 10
Time setting	digital, 1, 3, 5, 10 - 60 min / continuous operation
Technical data	≤10 mm
Feed capacity	max. 5000 ml
Vessel volume	30, 100, 250 or 500 ml
WxHxD	580 x 910 x 420 mm (incl. DR 100)
Net weight	approx. 33.5 kg (incl. DR 100)
Noise values (Noise measu	rement according to DIN 45635-31-01-KL3)
Measuring conditions: Dividing m	aterial: silica sand; particle size <3 mm
Emission value with regard to wo	rkplace L _{pAeq} 41 dB(A)

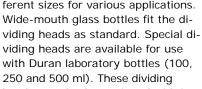
Versatile, flexible, adaptable – sample dividing with the RETSCH PT 100

The Sample Divider PT 100 has a modular design and can be put together to suit individual requirements. It offers an extremely flexible range of possible applications. A feeder, various dividing heads, sample receptacle vessels and further useful accessories are available in addition to the drive unit.

The number of part samples is determined by the choice of the dividing head which is available with 6, 8 or 10 outlets. The dividing heads are made from coated aluminum or plastic. The former are particularly wear-resistant and, in addition, the sticking of dust particles is avoided to a large extent.

Sample vessels are available in different sizes for various applications. Wide-mouth glass bottles fit the dividing heads are available for use with Duran laboratory bottles (100, 250 and 500 ml). These dividing heads can also be equipped with inserts for 30 ml plastic bottles.

For fractions with a low density or with a high fineness we recommend



the use of a protective cap for the dividing head hopper. The dust cap minimizes both material losses and dust formation.

For uniform material feed the Vibratory Feeder DR 100 should be used. PT 100 and DR 100 are connected via an interface and therefore perfectly matched. In addition, the special swivel back stand assures a fixed position of the feeder over the center of the dividing head inlet thus ensuring increased accuracy. Further information about the Feeder DR 100 can be found in this brochure on page 9.

RETSCH offers a complete unit which includes an 8-outlet aluminum dividing head with the convenient quickrelease system. The set is supplied with 10 wide-mouth 250 ml sample bottles.

Order data on page 8



- Dividing head with quick-release system for sample bottles
- Dividing head with quick-release system for particle sizes <5 mm, for use with Duran bottles and for
- Insert for 30 ml plastic beakers

PT 100 technology

The material to be divided first flows through a decentrally located feed hopper directly into the openings in the dividing head. Even with coarse material, this achieves a very low level of deviations between the materials in the sample vessels. The dividing process itself runs automatically and without manipulation. The dividing head rotates with speed monitoring - at a constant 110 revolutions per minute, independently of the load and the

mains frequency. That means that with a dividing head with ten outlets, the feed flow is divided into 1100 individual samples each minute. The highest degree of dividing accuracy is thus guaranteed. The dividing heads divide the material evenly among the sample vessels. Depending on the quantity and further application, amongst others wide-mouth bottles and Duran bottles as well as plastic beakers can be used.



Rotating Tube Divider PT 200



Benefits at a glance

- Exact dividing, also of larger quantities
- Representative and reproducible division for accurate analysis results
- Modular design
- Digital time setting
- Adjustable dividing ratio
- Extraction of 1-3 samples
- Convenient quick-release clamping system for sample vessels
- Dividing process according to DIN 51701/Pt 4
- Batch and continuous operation possible

Easily divides large quantities

The RETSCH rotating tube divider is the prerequisite for representative dust-free division and volume reduction of larger bulk samples. It is suitable for powdered or granular bulk materials with particle sizes up to 10 mm. The rotating tube divider can be provided with bottom cones for 1, 2 or 3 samples. The slot width adjusts the ratio of the fractions and therefore the amount of sample.

The sample fractions can be collected in laboratory bottles with a capacity of up to 0.5 liters. The reject collector has a capacity of 30 liters. All parts coming into contact with the sample material are made from stainless steel or glass.

Material feed with the DR 100, which is connected via an interface with the PT 200, is automatic and synchronized.

The dividers are also suitable for inclusion in continuously working laboratory and pilot-plant installations.

The PT 200 is available as a convenience set including 10 x 500 ml sample bottles, a 30 l reject collector, bottom cone with dividing ratio 1:5 and vibratory feeder. It is also possible to select the components individually according to your particular requirements.

Performance data	PT 200			
	wv	ww.retsch.com/pt2	00	
Applications	sampling and s	ample dividing/ sa	imple reduction	
Feed material		bulk materials		
Number of divided samples		1 - 3		
Time setting	digital, 1, 3, 5, 1	0 - 60 min / cont	inuous operation	
Technical data				
Available bottom cones	with 1	with 2	with 3	
	sample outlet	sample outlets	sample outlets	
Slot width, continuously adjustable	0 - 159 mm	0 - 110 mm	0 - 53 mm	
Max. dividing ratio	1 x 1:5	2 x 1:7.2	3 x 1:15	
Min. dividing ratio*	1 x 1:26	2 x 1:26	3 x 1:26	
Feed size	≤10 mm	≤10 mm	≤10 mm	
Volume of reject collector		30 liters		
WxHxD	572 x 13	07 x 551 mm (inc	l. DR 100)	
Net weight	approx. 46 kg (incl. DR 100)			
* for a maximum particle size of 10 mm. for smaller maximum particle sizes the division ratio increases accordingly				
Noise values (Noise measurement according to DIN 45635-31-01-KL3)				
Measuring conditions: Dividing material: silica sand; particle size <3 mm				
Emission value with regard to workplace L_{pAeq} 63 dB(A)				

PT 200 technology

The material to be divided passes through the feed hopper into the rotating tube divider. The tube rotating in the upper cone distributes the total material stream, at a constant speed of 50 min⁻¹, evenly over the pitch circumference of the lower cone. The interchangeable lower cones have one, two or three continuously adjustable sample slots.

In the course of each rotation a separated quantity corresponding to the width of the slot is deposited in the sample bottle. The rest passes into the reject collector.



Calculating the slot width for the PT 200

The maximum dividing ratio depends on the maximum slot width which can be set on the bottom cone. This differs between the three bottom cones which are available (see table). The smallest dividing ratio depends upon the maximum particle size of the sample since the slot width should be at least 3 times wider than the maximum particle size. This means that smaller fractions can be taken from smaller particle sizes.

The slot width "X" to be set can be calculated from the ratio of the required fractional amount "QT" to the initial sample amount "QA" multiplied by the fixed pitch circumfer-

ence "U" of the bottom cone (U = 795 mm for all bottom cones).

$$X = \frac{QT}{QA} * U$$

Example: A representative sample of 250 ml is to be taken from an initial sample amount of 5000 ml. This means that the slot width must be set to 40 mm.

The minimum feed amount should not be less than 100 ml in order to ensure maximum accuracy.

Order data on page 8



Sample Splitters RT 6.5 - RT 75

Accurate manual dividing

RETSCH sample splitters are used for the simple dividing and reduction of bulk materials of all kinds. Sample



splitters are ideal for the on-site reduction of sample material. They are easy to use, easy to clean and do not need an electrical power supply. Depending on the particle size, material and particle size distribution, the opening width of the passage should be 2.5 - 3 times greater than the diameter of the largest particle (particle size factor). Each sample splitter consists of one dividing head, one stand and three receptacles.

Benefits at a glance

- For use in the laboratory and on-site
- High-precision manual dividing process
- Easy and quick to clean
- Dividing process according to DIN 51701, Part 4
- Inexpensive
- Available in 6 sizes

Order data on page 8

Technical data	RT 6.5	RT 12.5	RT 25	RT 37.5	RT 50	RT 75
			www.retsc	h.com/rt		
Slot size	6.3 mm	12.5 mm	25 mm	37.5 mm	50 mm	75 mm
Number of slots	12	18	16	12	8	6
Max. feed size*	approx. 4 mm	approx. 8 mm	approx. 16 mm	approx. 25 mm	approx. 33 mm	approx. 50 mm
Max. feed charge	3 li	ters		16 I	iters	
Material of dividing head	stainless steel		sheet steel, hot-dip galvanized			
Material of stand	sheet steel, painted		erial of stand sheet steel, painted sheet steel, hot-dip galvanized			
Material of receptacles	tin plate		sheet steel, hot-dip galvanized			
WxHxD	300 x 270 x 250 mm		620 x 420 x 260 mm			
Net weight	approx. 3.5 kg		approx. 21.5 kg			


 $^{^{\}star}$ with a 5-10% fraction of the maximum particle size

Sample Splitters technology

With sample splitters, the sample material is evenly distributed in one of the receptacles and then emptied over the dividing head. The material runs through the alternately arranged passages in opposite directions into the two collecting receptacles under the dividing head outlets. With every

operation the feed sample is split in halves. This can be repeated as many times as necessary until the required dividing quantity has been obtained.

Of all manual methods, sample splitters provide the most accurate results.



Order data sample dividers

Sample divider PT 100						Item No.
PT 100 complete unit, incl. dividing he	ead with 8 quick-rel	ease outlets, DR 100	-75/40* with stan	d and 10 san	nple bottles 250 ml	
PT 100 complete unit for 220-240 V, 5	50 Hz					40.535.0002
PT 100 complete unit for 110-120 V, 6	00 Hz					40.535.0003
PT 100 drive unit (please order dividin	ng head, collecting	receptacles, vibratory	feeder/stand sep	arately)		
PT 100 drive unit for 100-240 V, 50/6	0 Hz					40.535.0001
Dividing heads for PT 100						
material	sample outlets	feed size	sample vessel		bottle fixation	
aluminum hard-anodized	6	up to 10 mm	sample bottles		quick-release	42.793.0003
aluminum hard-anodized	8	up to 10 mm	sample bottles		quick-release	42.793.0001
aluminum hard-anodized	10	up to 10 mm	sample bottles		quick-release	42.793.0002
POM	8	up to 10 mm	sample bottles		quick-release	42.793.0007
aluminum hard-anodized	8	up to 5 mm	Duran laboratory	y bottles	quick-release	42.793.0009
Support with 30 ml plastic	c beakers and lids,	8 pieces (for dividing	head 42.793.000	9)		42.018.0001
Sample vessels for PT 100			30 ml	100 ml	250 ml	500 ml
Sample bottles, 10 pieces			-	-	22.523.0001	22.523.0002
Duran laboratory bottles, 10 pieces			-	22.523.000	3 22.523.0004	22.523.0005
Plastic beaker with cover 30 ml, 10 pie	eces (for support 4	2.018.0001)	42.156.0001	-	-	-
Accessories for PT 100						
Hopper, stainless steel, volume 2.8 I (for PT 100 used wit	thout DR 100)				03.785.0146
Protective dust cap for hopper, of POM					03.742.0013	
Stand for Vibratory feeder DR 100 on	PT 100, incl. data	cable				42.742.0011

Rotating Tube Divider PT 200					
PT 200 complete unit, incl. botton	n cone (with 1 quick-release sample outle	et, max. dividing ra	tio 1 : 5),		
vibratory feeder DR 100-75* incl.	data cable, 10 sample bottles 500 ml an	d reject collector 3	0 litres		
PT 200 complete unit for 220-240	V, 50 Hz			40.412.0002	
PT 200 complete unit for 100-120	V, 60 Hz			40.412.0003	
PT 200 drive unit, incl. 10 sample	bottles 500 ml and reject collector 30 lit	res (please order b	oottom cone and feeding device	e separately)	
PT 200 drive unit for 100-240 V,	50/60 Hz			40.412.0004	
Bottom cone for PT 200	quick-release sample outlets	slot width	max. dividing ratio		
	1, adjustable	159 mm	1: 5	42.787.0010	
	2, adjustable	110 mm	2 x 1: 7.2	42.787.0011	
	3, adjustable	53 mm	3 x 1:15	42.787.0012	
Sample vessels for PT 200					
Sample bottles 250 ml, 10 pieces	Sample bottles 250 ml, 10 pieces				
Sample bottles 500 ml, 10 pieces	22.523.0002				
Accessories for PT 200					
Reject collector, 30 I, plastic					
Data cable for vibratory feeder DF	R 100 to PT 200			02.746.0035	

Sample splitters RT 6.5	5 - RT 75	Item No.
Sample splitters RT 6.5 and RT 1	12.5 (incl. 3 receptacles 1.5 liters each, stand and dividing head)	
Sample splitter RT 6.5 with	n 12 slots 6.3 mm	40.610.0001
Sample splitter RT 12.5 with	n 18 slots 12.5 mm	40.610.0002
Sample splitters RT 25, RT 37.5,	, RT 50 and RT 75 (incl. 3 receptacles 8 liters each, stand and dividing head)	
Sample splitter RT 25 with	n 16 slots 25.0 mm	40.610.0003
Sample splitter RT 37.5 with	n 12 slots 37.5 mm	40.610.0004
Sample splitter RT 50 with	n 8 slots 50.0 mm	40.610.0005
Sample splitter RT 75 with	n 6 slots 75.0 mm	40.610.0006
Spare parts for sample splitters		
Spare receptacle 1.5 liters (for	RT 6.5 and RT 12.5)	05.000.0019
Spare receptacle 8.0 liters (for	RT 25, RT 37.5, RT 50 and RT 75)	42.147.0002

^{*}Accessories for DR 100 see on page 15 $\,$

Vibratory Feeder DR 100



Examples of use 1. DR 100 with Sample Divider PT 100 2. DR 100 with Sample Divider PT 200 3. DR 100 with Ultra Centrifugal Mill ZM 200 4. DR 100 with CAMSIZER from RETSCH Technology

Uniform, continuous feeding

The RETSCH vibratory feeder is used for the uniform, continuous feeding and conveyance of pourable bulk materials and fine powders. The DR 100 feeds RETSCH mills and sample dividers, as well as balances and particle measuring devices, and it is also suitable for filling and dosing. Their performance, adaptability and compact design make these devices suitable for a great variety of applications. The DR 100 can also be driven and controlled externally via the built-in interface.

RETSCH vibratory feeders guarantee reproducibly exact results and the economic use of downstream laboratory and testing devices. The DR 100 is easy to set up and operate.

The RETSCH vibratory feeders are available in various designs. For the feed of pourable powders and fine

grained bulk materials, we recommend feeding kits with 15 mm chute width, and for granulates and coarser materials feeding kits with 40 mm or 75 mm chute width. The conveying rate is continuously adjustable. For special applications coated chutes, a vibrating tube and a V-shaped chute are available. Aluminum chutes are particularly suitable for samples containing fat or oil.

Recom	mended fe	ed size
Chute	Hopper	Feed
widths	volume	size
15 mm	2.8 liters	<2 mm
40 mm	2.8 liters	<6 mm
75 mm	3.5 liters	<12 mm
75/40 mm	3.5 liters	<12 mm
V-shape	2.8 liters	<6 mm

Order data on page 15



T	6		
	_		
Performance data	DR 100		
	www.retsch.com/dr100		
Applications	feeding, conveying		
Feed material	pourable bulk materials		
Time display	digital, 1 - 99 min or continuous		
Volume flow	digital, continuously adjustable		
Technical data			
WxHxD	260 x 420 x 280 mm		
Net weight	approx. 10 kg		
Noise values (Noise measurement according to DIN 45635-31-01-KL3)			
Measuring conditions: Conveying material: silica sand; particle size <1 mm			
Emission value with regard to workplace	n value with regard to workplace L _{acca} 36 dB(A)		

Benefits at a glance

- Uniform material feed for reproducibly exact results
- Digital setting of time and volume flow
- Material bed level can be variably adjusted
- Optional external control via interface
- Compact control and feed unit
- Easy cleaning of push-fit feed chute

DR 100 technology

The feed material passes through the hopper onto the vibrating chute. This is made to vibrate at 50 (or 60) Hz by two electromagnets. The volume flow can be continuously adjusted. Via the hopper adjustment, the height of the material bed can be set as required. The DR 100 can be driven externally via an interface, for example when it is used in

combination with the Ultra Centrifugal Mill ZM 200. Then the volume flow is automatically adapted to the grinding capacity of the mill.

Due to their compact, maintenancefree design the vibratory feeders can be integrated simply into many devices or laboratory installations.



Pellet Press PP 40



Benefits at a glance

- Individual pressure force regulation, 5 40 t
- 32 SOPs can be defined and stored for routine applications
- Pressing tools for various diameters and aluminum cups
- Option for free pressing
- Suitable for very hard materials
- Pressure plate made from tungsten carbide
- Easy and safe operation

For high-quality pellets

Automatic pelletizing for efficient sample preparation to XRF analysis


Solid, high-quality pellets are an important precondition for reliable and meaningful XRF analysis. With the PP 40, RETSCH offers a pellet press which produces strong pellets with a smooth surface from a wide range of materials such as slag, ores, minerals and cement. The PP 40 features an **individual pressure force regulation in the range of** 5 to 40 t. Besides controlling the pressure force, it also determines the time of build-up, holding and release of force during pressing. This reduces the inner tensions of the sample and ensures that **even difficult materials are pressed perfectly**.

Performance data	PP 40
	www.retsch.com/pp40
Applications	production of pellets for spectral analyses
Feed material	minerals, slag, ores, cement, raw material etc.
Steel rings (external Ø/internal Ø)	51.5 mm/35 mm
	40 mm/35 mm (max. pressure force 20 t)
	40 mm/32 mm
Aluminum cup (external Ø)	40 mm
SOPs	32, programmable
Pressure force	5 - 40 t (50 - 400 kN)
Pressure force build-up/holding/release time respectively 5 – 600 Sek.	
Technical data	
WxHxD	836 x 1220 x 780 mm
Net weight	approx. 345 kg
Noise values (Noise measureme	nt according to DIN 45635-31-01-KL3)
Emission value with regard to workplace	ce L _{pAeq} 50 dB(A)

PP 40 technology

The steel ring or aluminum cup is inserted in the pressing tool of the PP 40 and filled with the sample material via a hopper. Then the press tool is pushed beneath the pressure plate made from wear-resistant tungsten carbide, and the pressing is started. During pressure build-up the density of the powder increases. The pressure build-up in the PP 40 can be adjusted in such a way that the air inside the hollows of the original powder is pressed out which increases the stability of the pellet. The maximum pressure force must be held over a certain period

of time to allow full development of the interparticulate adhesive forces thus guaranteeing maximum stability. The PP 40 provides pre-selection of the pressure holding time over a period of 600 seconds. During the pressing process the axial movement of the particles at the steel ring produces friction which in turn leads to the formation of a multi-axial stress condition. Therefore, it is important to decrease the pressure evenly and steadily as an abrupt release could lead to the destruction of the pellet. The electronic control of the PP 40 allows for individual



pressing cycles (build-up, holding, release) according to the requirements of the sample material.

Easy and safe operation

Operation of the PP 40 is very convenient. After the sample has been installed beneath the pressure tool, the cover is closed and the process started. All parameters are set easily and safely with one single button, the settings are shown in a graphic display. Up to 32 SOPs can be defined and stored with the PP 40 which guarantees reproducible pelletizing. When the pressing process is finished, the cover unlocks automatically. The operator can now lift it and pull the pressing tool out to remove the pellet. The soundproof and completely enclosed Pellet Press PP 40 meets the highest safety standards.

The PP 40 allows the preparation of tablets in **steel rings**, in **aluminum cups**, or by **free pressing**. Steel rings stabilize the sample, facilitate trans-



port to the XRF analyzer and are mainly used in automated systems. The rings are available in 3 different sizes according to the requirement of the analyzer. Aluminum cups allow for the labelling of the pellets for identification and storage.

The Pellet Press PP 40 is delivered with mounted pressing tool, of which there are 4 versions:

■ for steel rings 51.5 x 8.5 mm, internal diameter 35 mm

- for steel rings 40 x 14 mm, internal diameter 32 mm
- for steel rings 40 x 14 mm, internal diameter 35 mm (max. pressure force 20 t)
- for aluminum cups 40 mm

The press tool for the aluminum cups can also be used for free pressing of tablets.

Order data on page 16

Pellet Press PP 25



Benefits at a glance

- Produces high quality, stable pellets
- Easy and safe operation
- Pressing tools in 2 sizes; can be evacuated
- Compact benchtop unit

PP 25 - the "small" solution for XRF analysis

The manual hydraulic Pellet Press PP 25 is a compact benchtop unit with particularly simple and safe operation. With a pressure force of 25 t it is ideally suited for the preparation of solid samples for XRF analysis. The pellets produced are of extremely good quality and are characterized by their high degree of stability. The piston pressure can be read off from the clearly visible manometer scale.

The dies for the Pellet Press PP 25 are available in diameters of 32 mm

and 40 mm and can be evacuated completely. This is favorable when pressing porous materials such as e.g. secondary fuels.

Order data on page 16



Performance data	PP 25		
	www.retsch.com/pp25		
Applications	production of pellets for spectral analyses		
Feed material	minerals, slag, ores, cement, raw material etc.		
Dies	32 mm Ø; 40 mm Ø		
Max. pressure force	25 t (250 kN)		
Technical Data			
WxHxD	400 x 360 x 300 mm		
Net weight	42.5 kg		

Fluid Bed Dryer TG 200





Benefits at a glance

- Gentle drying, dispersing and mixing also of temperature-sensitive materials
- Very short drying times
- Digital parameter setting
- 9 SOPs can be defined and stored for routine applications
- Interval operation
- Versatile with a choice of drying containers and exhaust air filters
- Easy handling with clamping device "comfort"
- Motor without brushes allows for long service life

Fluidized bed drying in the laboratory

The dryer TG 200 is used in quality control, sample preparation and R&D departments. It permits the gentle drying of organic, inorganic, chemical or pharmaceutical bulk materials **without localized overheating**. Suitable materials can be coarse, fine, crystalline, fibrous or leafy. The powerful fan ensures optimal air throughput so that the products to be dried are loosened up and thoroughly mixed. With the interval operation the fluidized bed is mixed even better. Temperature, drying time and air volume can be set digitally and adjusted continuously.

In comparison to conventional drying ovens or microwaves, the fluidized bed drying of the TG 200 results in a considerably better performance. The fan produces an air volume of 185 m³/h in idle speed. **The average drying time lies between 5 and 20 minutes**, depending on the type, amount and moisture content of the material. This represents a substantial saving in time and is also favorable for the product which is exposed to less thermal stress.

The TG 200 is suitable for the following applications:

- Drying of sample materials such as coal, fertilizer, plant parts, plastics, recycling wood, sawdust, secondary fuels, soils and waste. As the motor is located outside the filtered air flow, the TG 200 can also be used for drying more sensitive materials, like e.g. pharmaceutical products, without the risk of sample contamination
- Drying of test sieves

The delivery scope of the fluid bed dryer includes a clamping device "comfort" with filter bag. It is used for attaching the 6 I drying container. Test sieves with 200 mm diameter are mounted directly on the TG 200 without using the drying container. (Adapter for 8" /203 mm sieves available on request).

Drying test sieves with the TG 200

Performance data	TG 200	
	www.retsch.com/tg200	
Applications	drying	
Feed material	bulk materials and solids, >63 µm	
Temperature control	continuously adj., 40 - 150 °C (dependent on air throughput rate	
Time setting	continuously adjustable, 0 - 99 min, continuous operation	
Drying time	5 - 20 min, depending on product, quantity, moisture content	
SOPs	9, programmable	
Container volume	1 x 6 liters or 3 x 0.3 liters	
Technical data	TG 200	
WxHxD	400 x up to 1000 x 480 mm	
Net weight	approx. 21 kg	
Noise values (Noise measurement according to DIN 45635-31-01-KL3)		
Measuring conditions: Dried product: clay; max. heating power; max. air volume		
Emission value with regard	to workplace L_{pAeq} 75 dB(A)	

Accessories for the TG 200

6 I drying container, glass or stainless steel, with base made from stainless steel perforated plate with 63 μ m holes.

The glass container allows for the visual control of the dispersion degree of the sample, during the drying process. Thus, the operator can directly adjust the air flow if necessary.

Clamping device "comfort" with replaceable filter fleece insert

The filter fleece is mainly used for samples with a particle size below 100 μ m. It allows for sample recovery with minimal loss. The filter can be quickly and easily replaced after each application to avoid cross contamination.



Clamping cover with replaceable filter fleece insert



Attachment with 3 removable glass containers (each 0.3 I) It permits the simultaneous drying of three samples, also of different materials, under the same conditions. This helps to avoid cross contamination. The glass containers can be easily locked and released with a single turn. The perforated plate is made from stainless steel. Container lids with filter fleece inserts are available as optional accessories.

Order data on page 15

TG 200 technology

Drying in the fluid bed dryer makes use of the fluidized bed process, a technique similar to the one used in large industrial dryers. Ambient air is drawn in through a filter. A blower moves the air across the heating elements, and ultimately forces it through the perforated plate and into the detachable drying container. The solid particles are blown upward and agitated and thus kept separate one from another. This helps to avoid a caking and sticking of the particles as it often occurs when other drying methods are used.

The air stream extracts moisture from the particles and then exits through the filter bag in the cover. Using the quick-clamp cover with the filter fleece insert is advisable when dealing with products finer than 100 µm in diameter. The 1000 watt blower provides an air volume of 185 m³/h at idle speed; heater output is 2000 watts. The air volume, heating power and temperature are infinitely adjustable. Temperature control is effected using the display gauge.



Ultrasonic Baths UR 1 / UR 2 / UR 3



The RETSCH ultrasonic baths clean test sieves, microprecision sieves, glass and metal components as well as metallurgical and geological samples, spectacles, jewellery or coins gently and intensively. In addition to cleaning, the ultrasonic baths can also be used for other working processes.

Dispersion

The RETSCH ultrasonic baths are used to prepare suspension samples for wet sieving, sedimentation analysis or laser diffraction analysis. Agglomerates are desagglomerated and dispersed in the solution.

The RETSCH ultrasonic baths are also used in chromatography to disperse packing material in the slurry and thus obtain reproducible separation materials.



Degassing

The RETSCH ultrasonic baths are also suitable for degassing solutions or emulsifying oil and aqueous phases. Order data on page 15

Benefits at a glance


- Fast, gentle, and highly efficient cleaning
- Universal and compact
- Easy to use, saves time and cost
- Intensive dispersion and degassing
- Low-maintenance, long life and environmentally sound

Performance data	UR 1	UR 2	UR 3	
	www.retsch.com/ur			
Applications	cleaning, dispersion, degassing			
Feed material	sieves, glass and metal components, suspensions			
Oscillating tank				
ØxH/WxHxD	245 x 130 mm	520 x 200 mm	500 x 300 x 300 mm	
Volumes	5.7 liters	42.0 liters	45.0 liters	
Suitable for the cleaning of	1 sieve	1 sieve	max. 5 sieves	
	200 x 50 mm/8" x 2"	450 x 65 mm	200 x 50 mm/8" x 2"	
Time setting	1 - 15 min or continuous			
HF continuous maximum output	2 x 240 W	2 x 600 W	2 x 1000 W	
Technical data	UR 1	UR 2	UR 3	
ØxH/WxHxD	260 x 260 mm	570 x 460 mm	630 x 530 x 350 mm	
Net weight	approx. 5 kg	approx. 21 kg	approx. 27.5 kg	
Noise values (DIN EN 61012)				
Noise values	61.5 dB(AU)	76.5 dB(AU)	70.0 dB(AU)	

UR 1/2/3 technology

A high-frequency generator produces about 35,000 oscillations per second, which are transferred into the cleaning solution and cause it to resonate. The energy density of the sound field is so high that a cavitation effect sets in. Innumerable extremely small vacuum bubbles develop, which collapse in microseconds due to pressure and suction, in other words they implode. The pulses triggered by this remove dirt particles even at the deepest, least accessible places or they result in homogenization, dispersion and degassing.

The compact housings and the oscillating tanks are made of stainless steel. Through the ball valve drain located on the casing the cleaning solution can be conveniently and safely drained off. In combination with the splash-proof housing, a high degree of operational safety is provided. Below the oscillating tank is fitted a powerful high frequency generator. The broad-beam oscillation system with PZT oscillators vibrates the solvent bath at optimum frequency so as to produce an outstanding cleaning effect.



Order data DR 100, TG 200, UR 1/2/3

Vibratory Feed	er DR 100					Item-No.
DR 100-75/40 compl	lete unit, incl. feed	ling kit (push-fit feed chute 75/	40 mm, holder, hopp	er 3.5 liters and fixture)		
DR 100-75/40 compl	ete unit for 220-2	40 V, 50 Hz				70.938.1001
DR 100-75/40 compl						70.938.1002
DR 100 drive unit (p	•	3 , 3,				
DR 100 drive unit for						70.938.2001
DR 100 drive unit for	r 110-120 V, 60 Hz	<u>Z</u>				70.938.2002
Feeding kits	1.11.45/40	1 61 6 1 1 1 45	0.011			70,000,0000
Feeding kit with	holder 15/40,	push-fit feed chute 15 mm,	hopper 2.8 liters	and fixture		72.020.0009
Feeding kit with	holder 15/40,	push-fit feed chute 40 mm, push-fit feed chute 75 mm,	hopper 2.8 liters	and fixture		72.020.0010 72.020.0011
Feeding kit with	holder 75, holder 75,	•	hopper 3.5 liters	and fixture		72.020.0011
Push-fit chutes DR 1		push-fit feed chute 75/40 mm	i, Hopper 3.5 liters	and nature		72.020.0012
Push-fit feed chute	of stainless stee		for holder 15/40			03.729.0035
Push-fit feed chute	of stainless stee		for holder 15/40			03.727.0035
Push-fit feed chute	of stainless stee		for holder 75			03.729.0037
Push-fit feed chute	of stainless stee		for holder 75			03.729.0040
Push-fit feed chute	of stainless stee	•	for holder 15/40			03.729.0039
Holders for push-fit of						
Holder 15/40		l chute 15 mm, 40 mm and V-s	hape			03.018.0007
Holder 75	for push-fit feed					03.018.0008
Hoppers for DR 100						
Hopper 2.8 liters,	of stainless stee	l, for push-fit feed ch	utes 15 and 40 mm			03.785.0146
Hopper 3.5 liters,	of stainless stee	l, for push-fit feed ch	utes 75/40 and 75 m	m		02.785.0019
Hopper 0.4 liters,	of stainless stee	l, for push-fit feed ch	utes 15 and 40 mm			03.785.0151
Hopper 2.8 liters,	of stainless stee	l, for V-chute				03.785.0159
Fixtures for hoppers	DR 100					
Fixture for hopper 0.	4 liters and 2.8 lite	ers				02.266.0259
Fixture for hopper 3.	5 liters					02.266.0260
Fluid Bed Drye						Item-No.
•		lid "comfort" with filter bag (Pl	ease order drying coi	ntainer separately)		70.7/0.0004
TG 200 for 200-240						70.760.0001
Drying container TG		6 liters				72.783.0001
Drying container of g		6 liters				72.783.0001
Drying container of g		3 x 0.3 liters (incl. holder and	lide with filter hade)			72.763.0002
Accessories TG 200	jiass,	3 x 0.5 liters (incl. floider and	ilus with filter bags)			72.002.0003
	t" with filter insert	t (exchangeable), incl. 10 repla	rement filters			72.643.0001
Filter insert for clamp			ocinient inters			72.143.0001
Clamping lid "comfor		10 p.0000				72.107.0002
Filter bag for clampir						02.186.0015
	•	ying containers, 3 pieces				72.107.0001
Filter insert for 0.3 li						03.186.0024
Spare drying contain	er of glass, 0.3 lite	ers, 1 piece				02.045.0020
Filter bag for drying	container 0.3 liters	s, 1 piece				02.186.0004
Adapter for drying si	eves 203 mm Ø					72.001.0005
Dust filter for blower	, 10 pieces					72.143.0003
Quick-clamping elem	ents for TG 200, 1	pair				72.737.0003
Rods, smooth, 1 pair	-					72.742.0001
Illtracopio Batk	ac UD 1 / UD	2 / 110 2				Itom No
Ultrasonic Bath Ultrasonic baths (ple						Item-No.
UR 1 for 230 V, 50/6		ion tank: 24.5 cm Ø x 13.0 cm	, 5.7 liters			70.791.0001
UR 1 for 110 V, 60 H		ion tank: 24.5 cm Ø x 13.0 cm				70.791.0001
UR 2 for 230 V, 50 H		ion tank: 52.0 cm Ø x 20.0 cm				70.771.0002
UR 2 for 110 V, 60 H		ion tank: 52.0 cm Ø x 20.0 cm				70.791.0004
		ion tank: 50.0 x 30.0 x 30.0 cn				70.791.0005
		ion tank: 50.0 x 30.0 x 30.0 cn				70.791.0006
Accessories for ultras						
Cover of stainless ste		fc	or UR 1: 09.107.024	9 UR 2: 09.107.0250	UR 3:	09.107.0395
Basket of stainless st			or UR 1: 09.145.000			09.145.0003
Detergent TICKOPUR	RW 77, 1 liter					05.620.0001

Pellet Press PP 40	I tem-No.
Pellet Press PP 40*, mounted on wheels, complete with die, incl. 5 steel rings or 20 aluminum cups	
Pellet Press PP 40 for 220-230 V, 50/60 Hz, for steel rings Ø 40 /32 mm	20.750.0002
Pellet Press PP 40 for 220-230 V, 50/60 Hz, for steel rings Ø 40 /35 mm	20.750.0003
Pellet Press PP 40 for 220-230 V, 50/60 Hz, for steel rings Ø 51.5/35 mm	20.750.0004
Pellet Press PP 40 for 220-230 V, 50/60 Hz, for aluminum cups Ø 40 mm, incl. funnel tube with tamper	20.750.0005
Accessories PP 40	
Steel ring 40 mm outer Ø, 32 mm inner Ø, 1 piece	22.458.0003
Steel ring 40 mm outer Ø, 35 mm inner Ø, 1 piece	22.458.0004
Steel ring 51.5 mm outer Ø, 35 mm inner Ø, 1 piece	22.458.0005
Aluminum cups, straight walls, for tablets with 40 mm diameter, 1000 pieces	22.458.0006
Funnel tube with tamper	22.868.0001
Licowax® C micropowder, 250 g	22.440.0001
Spektromelt® C20, cellulose tablets, 1 kg	22.440.0003
*Other voltages upon request	

Pellet Press PP 25	I tem-No.
Pellet Press PP 25, hydraulic, manual	
(Please order die separately)	20.750.0006
Evacuable dies for Pellet Press PP 25	
Die for 32 mm dia. pellets	22.458.0016
Die for 40 mm dia. pellets	22.458.0017
Accessories PP 25	
Aluminum beaker, sloping walls, for 32 mm dia. pellets, 1000 pcs	22.005.0001
Aluminum beaker, sloping walls, for 40 mm dia. pellets, 600 pcs	22.005.0002
Licowax® C micropowder, 250 g	22.440.0001
Spektromelt® C20. cellulose tablets. 1 ka	22.440.0003



Retsch GmbH

Retsch-Allee 1-5 42781 Haan, Germany

Telephone +49 21 04 / 23 33 - 100 Telefax +49 21 04 / 23 33 - 199

E-Mail info@retsch.com Internet www.retsch.com

A **VERDER** COMPANY

RETSCH – Your specialist for sample preparation offers you a comprehensive range of equipment. Please request information on our crushers, mills, sieve shakers, sample dividers, feeders as well as cleaning and drying machines.